Developing Effective Instructional Multimedia Presentations: The Good, Bad and Ugly

Education and Training



Copyright and Terms of Service

Copyright © Texas Education Agency, 2014. These materials are copyrighted © and trademarked [™] as the property of the Texas Education Agency (TEA) and may not be reproduced without the express written permission of tea, except under the following conditions:

1) Texas public school districts, charter schools, and education service centers may reproduce and use copies of the materials and related materials for the districts' and schools' educational use without obtaining permission from TEA.

2) Residents of the state of Texas may reproduce and use copies of the materials and related materials for individual personal use only, without obtaining written permission of TEA.

3) Any portion reproduced must be reproduced in its entirety and remain unedited, unaltered and unchanged in any way.

4) No monetary charge can be made for the reproduced materials or any document containing them; however, a reasonable charge to cover only the cost of reproduction and distribution may be charged.

Private entities or persons located in Texas that are not Texas public school districts, Texas education service centers, or Texas charter schools or any entity, whether public or private, educational or non-educational, located outside the state of Texas must obtain written approval from tea and will be required to enter into a license agreement that may involve the payment of a licensing fee or a royalty.

Contact TEA copyrights with any questions you may have.

Applying Technology

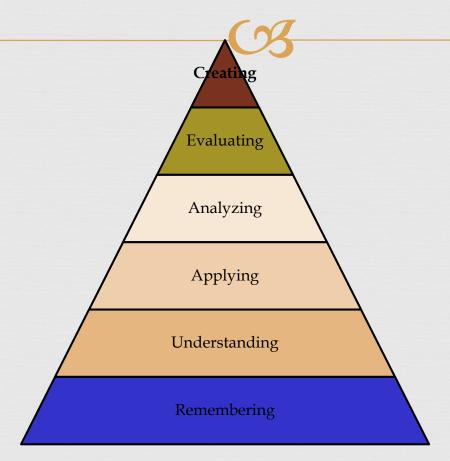
- Exposing students to real world relevance
- Providing the tools to create classroom web pages
- Providing students with the opportunity to produce digital multimedia for presentations and projects
- Providing realistic learning

What is a multimedia presentation?

Multimedia Is..

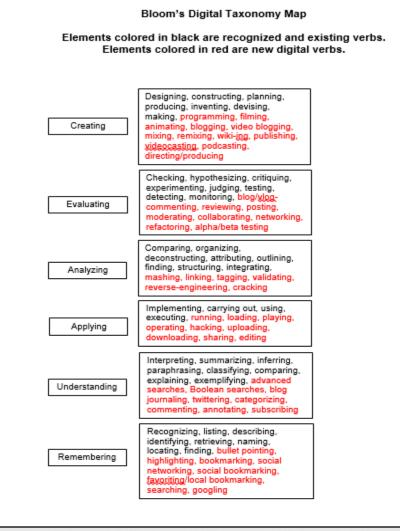
Race What is Multimedia?

Cognitive Development



Bloom's Taxonomy

Bloom's Digital Taxonomy Map



Source: Andrew Church

Applications for Education

- As a teaching tool
- Assist students that have been absent
- Lesson/Content review
- To share information with colleagues and/or parents



Teacher Communication


A multimedia presentation provides a venue for communication.

Classroom instructions should be:

- developmentally appropriate
- at the correct level of understanding
- encouraging for language and mental development
- considerate of different types of intelligences and learning styles

Creating Appropriate Multimedia Presentations

- How will you analyze the effectiveness of the presentation?
- Are you going to include multimedia presentations in all your lesson plans?



Copyright © Texas Education Agency, 2014. All rights reserved.

Instructional Uses of Multimedia Presentations

- Determine and extract key ideas and information
- Introduce new information
- Outline topics or chapters
- Comprehend information
- Analyze interrelationships between ideas
- Used as a test alternate

Types of Presentations

- Informative
- Instructional
- Attention-gaining
- Persuasive
- Decision-making

Presentation Tools

♀ Prezi™
♀ Snapguide
♀ Glogster™
♀ Blendspace (formerly called Edcanvas)
♀ Vine

Will:

- Enhance lessons
- Challenge students
- Utilize technology
- Encourage creativity
- Prepare for 21st century learning skills
- Promote rigor

Criteria for an Effective Multimedia Presentation

- Audio
- Citations
- Conventions
- Focus
- Organization



Criteria of an Effective Multimedia Presentation

- Presentation skills
- Statewide relevance
- Style
- Support and elaboration
- Video (if applicable)



Tips in Preparing Your Presentation

- Aim for no more than one slide for every five minutes of speaking
- Place no more than five bullet points on a slide
- Limit each bullet point to five words, if possible

Rules for Using a Bulleted List

None	• • •	o o
• •		* * *
> > >	✓ ✓ ✓	
Bullets and <u>N</u> umbering		

R I enjoy all of the following:

R

- Reading
- Writing
- Solitude

Rules for Using a Bulleted List

It is not always possible to bring the introduction of a list to a full grammatical stop. I will never

- coach a softball team;
- scuba dive;
- eat insects, even chocolate-covered ones; or
- date Tom Cruise.

Additional Tips

- Use fonts large enough to read
- Use royalty free graphics
- Follow a logical sequence
- Be creative with color to draw the audience's attention





What makes a presentation ineffective?



Bad and Good Examples of Presentations (click on link)



Practice Makes Perfect

Questions?



References and Resources

ন্থ Images:

R Microsoft Clip Art: Used with permission from Microsoft.

R Textbooks:

Curriculum Center for FCS. Ready, set, teach! Curriculum Guide.
 2003.

Curriculum Center for FCS. Reaching to teach. 2005.

Rebsites:

Real Andrew Church

Bloom's Digital Taxonomy Map

http://edorigami.wikispaces.com/Bloom%27s+Digital+Taxono my

☆Texas Association of Future Educators (TAFE) Advisor Handbook – Competitive Events

http://www.tafeonline.org/?page=CompetitiveEvents

References and Resources

YouTube[™]: What is Multimedia? Stop Motion in MMD211 Creative Thinking Class. <u>http://youtu.be/Xs8mhLDKnJg</u>

Presentation Bad/Good Examples A short simple video of Bad and Good examples of Presentations.

http://youtu.be/S5c1susCPAE