### State online college job market

# RANKING THE STATES

### **Executive Summary**



2015 Anthony Carnevale Tamara Jayasundera Dmitri Repnikov Artem Gulish GEORGETOWN UNIVERSITY



Center on Education and the Workforce

McCourt School of Public Policy

# State online college job market

# RANKING THE STATES

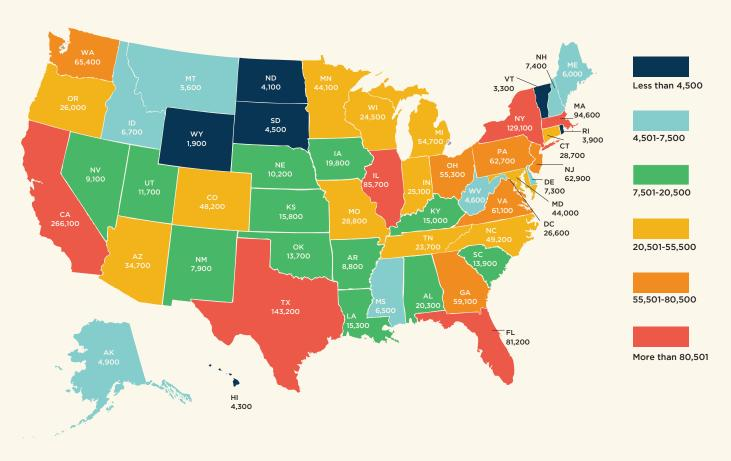
**Executive Summary** 

In The Online College Labor Market, we analyzed job openings for college graduates in the national labor market using an important new data source: online job ads data. Using data provided by one of the leading developers of online job ads data, Burning Glass Technologies, we find the data capture a growing share of the labor market that caters to college-educated job seekers.<sup>1</sup> Employers now advertise more than 60 percent of all job openings online, including 80 to 90 percent of job openings that require at least a Bachelor's degree. In this study, we utilize these data to rank each state based on its employment prospects for college graduates.

In California, Texas, and New York — the states with the largest online college labor markets — there are between 130,000 and 270,000 job ads for college graduates (Figure 1). Conversely, Wyoming, Vermont, and North Dakota— the states with the smallest online college labor markets — generate a mere 2,000 to 4,000 job ads for college graduates.

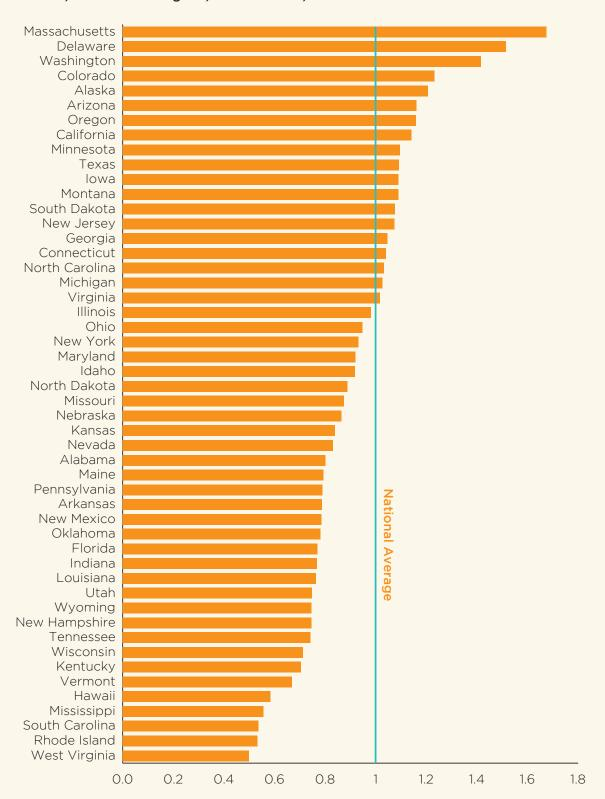
But the number of job ads alone in a particular state does not reflect the degree of labor market competitiveness because it fails to account for the pool of job seekers vying for these jobs. After controlling for these differences, we find that, on

Figure 1. California, Texas, and New York have the most online job ads that require at least a Bachelor's degree.



<sup>1.</sup> Careful analyses by the Georgetown University Center on Education and the Workforce have established that the Internet job ads are disproportionately aimed at the college labor market. Hence, this report focuses solely on job opportunities for Bachelor's degree-holders. Unless otherwise stated, the phrases "college labor market" and "college-educated" refer to the labor market for people with a Bachelor's degree or better.

Figure II. Massachusetts, Delaware, and Washington State are the most favorable online college labor markets, while West Virginia, Rhode Island, and South Carolina are the least favorable.



Source: Georgetown University Center on Education and the Workforce analysis of Burning Glass online job ads data, 2013 Q2.

\*Note: The states are listed in ranked (descending) order of labor market favorability. Labor market favorability is based on location quotient estimates. Location quotient compares job ads per college-educated worker to the national average. So, when the chart shows that MA has a location quotient of 1.7, that means it has 70 percent more job ads per college-educated worker than the average for the country as a whole. See the Appendix for a brief discussion of location quotient.

average, college graduates have the best odds of finding a job in Massachusetts, Delaware, and Washington State and face greater challenges in West Virginia, Rhode Island, and South Carolina.<sup>2</sup>

However, people search for jobs within specific career fields. Therefore, job seekers should also consider how competitive a state's labor market is within the occupation or industry in which they are seeking employment. For STEM job seekers, for example, Delaware, Massachusetts, and New York provide the best odds of landing a job, while New Mexico, West Virginia, and Maine present greater challenge. For managerial and professional office job seekers, Massachusetts, Delaware, and Washington provide the best odds, while West Virginia, Mississippi, and Vermont prove to be more difficult.

Job seekers seeking work in the consulting and business services industry have better odds of employment in Delaware, Ohio, and Massachusetts, and harder times in Rhode Island, New Mexico, and New Hampshire. Those seeking careers in the healthcare services industry have the best odds in Montana, Colorado, and Washington State and face greater challenges in West Virginia, Rhode Island, and New York.

The rest of the executive summary provides overview of each state's online college labor market, including: the state's overall rank, number of online job ads, top occupation and industry, fastest growing occupation and industry, top jobs, and employers with largest online recruiting presence in the state.

<sup>2.</sup> Washington, D.C. has the strongest college labor market with three times as many online job ads per college-educated worker as the national average of job ads per worker. However, it has been excluded from the state online college labor market comparisons because it is a unique labor market composed of single major metropolitan area drawing workers not just from within the city, but also surrounding states. Thus, it is not directly comparable to more diverse labor markets found in states that include both urban and rural areas.

# ALABAMA 🔀









20%

of online job ads for college graduates are for managerial and professional office occupations of online job ads are in the consulting and business services sector



Fastest growing occupational cluster for college graduates: healthcare professional and technical

(74% increase in employment between 2010 Q1 and 2013 Q2)

Fastest growing industry sector for college graduates: consulting and business services (127% increase in employment between 2010 Q1 and 2013 Q2)

#### TOP OCCUPATIONAL GROUPS

Rank	Occupational Group
1	Software developers, applications
2	Sales representatives, wholesale and manufacturing, except technical and scientific products
3	Registered nurses
4	Computer systems analysts
5	Computer occupations, all other
6	Accountants and auditors
7	Managers, all other
8	Sales managers
9	Financial managers
10	Mechanical engineers

Source: Georgetown University Center on Education and the Workforce analysis of Burning Glass job ads data, 2013 Q2.

#### EMPLOYERS WITH LARGEST ONLINE RECRUITING PRESENCE

Rank	Employer	Job Ads
1	University Of Alabama	209
2	Regions Financial Corporation	201
3	Compass Bancshares	156
4	University Of Alabama at Birmingham	128
5	ITAC	111
6	The Boeing Company	104
7	Troy University	98
8	Southern Company	89
9	BBVA Compass	81
10	TSYS	80

Source: Georgetown University Center on Education and the Workforce analysis of Burning Glass job ads data, 2013 Q2.

#### DISTRIBUTION OF ONLINE COLLEGE JOB ADS BY OCCUPATIONAL CLUSTER

Occupational cluster	BA+ job ads	Share of BA+ job ads (%)	All job ads	Share of all job ads (%)
Managerial and professional office	5,284	26	8,753	15
STEM	4,969	24	6,756	12
Sales and office support	3,297	16	14,250	24
Healthcare professional and technical	3,253	16	6,315	11
Education	984	5	1,204	2
Community services and arts	976	5	1,859	3
Blue-collar	813	4	11,631	20
Food and personal services	614	3	6,354	11
Healthcare support	74	<1	1,348	2
Social science	50	<1	52	<1
Total	20,314	100%	58,522	100















of online job ads for college graduates are for managerial and professional office occupations of online job ads are in the healthcare services industry





Fastest growing occupational cluster for college graduates: community services, recreation and arts

(45% increase in employment between 2010 Q1 and 2013 Q2)

Fastest growing industry sector for college graduates: consulting and business services (56% increase in employment between 2010 Q1 and 2013 Q2)

#### TOP OCCUPATIONAL GROUPS

Rank	Occupational Group
1	Registered nurses
2	Medical and health services managers
3	Civil engineers
4	Accountants and auditors
5	Managers, all other
6	Nurse practitioners
7	Computer occupations, all other
8	Computer systems analysts
9	First-line supervisors of retail sales workers
10	Financial managers

Source: Georgetown University Center on Education and the Workforce analysis of Burning Glass job ads data, 2013 Q2.

#### EMPLOYERS WITH LARGEST ONLINE RECRUITING PRESENCE

Rank	Employer	Job Ads
1	University of Alaska	321
2	Alaska Native Tribal Health Consortium	157
3	Providence Health & Services	59
4	Alaska Communications Systems	46
5	URS Corporation	38
6	Exelis Inc.	37
7	Alaska USA Federal Credit Union	30
8	Municipality Of Anchorage	29
9	ConocoPhillips	29
10	Arctic Slope Regional Corporation	25

Source: Georgetown University Center on Education and the Workforce analysis of Burning Glass job ads data, 2013 Q2.

#### DISTRIBUTION OF ONLINE COLLEGE JOB ADS BY OCCUPATIONAL CLUSTER

Occupational cluster	BA+ job ads	Share of BA+ job ads (%)	All job ads	Share of all job ads (%)
Managerial and professional office	1,320	27	2,053	15
Healthcare professional and technical	1,109	22	2,106	16
STEM	834	17	1,171	9
Education	547	11	680	5
Sales and office support	471	10	3,088	23
Community services and arts	295	6	560	4
Food and personal service	160	3	1,417	11
Blue-collar	158	3	2,033	15
Social science	28	1	28	<1
Healthcare support	21	<1	296	2
Total	4,943	100	13,432	100











20%

of online job ads for college graduates are for managerial and professional office occupations of online job ads are in the healthcare services industry



Fastest growing occupational cluster for college graduates: sales and office support

(39% increase in employment between 2010 Q1 and 2013 Q2)

Fastest growing industry sector for college graduates: government services

(27% increase in employment between 2010 Q1 and 2013 Q2)

#### TOP OCCUPATIONAL GROUPS

Rank	Occupational Group
1	Software developers, applications
2	Registered nurses
3	Computer occupations, all other
4	Sales representatives, wholesale and manufacturing, except technical and scientific products
5	Medical and health services managers
6	Accountants and auditors
7	Computer systems analysts
8	Managers, all other
9	Sales managers
10	Human resources specialists

Source: Georgetown University Center on Education and the Workforce analysis of Burning Glass job ads data, 2013 Q2.

#### EMPLOYERS WITH LARGEST ONLINE RECRUITING PRESENCE

Rank	Employer	Job Ads
1	University of Arizona	559
2	Banner Health System	379
3	UnitedHealth Group	307
4	Grand Canyon University	179
5	Intel Corporation	166
6	Verizon Communications Inc.	154
7	Freeport-McMoRan Copper & Gold	139
8	Northern Arizona University	136
9	Raytheon	114
10	Abrazo Health Care	107

Source: Georgetown University Center on Education and the Workforce analysis of Burning Glass job ads data, 2013 Q2.

#### DISTRIBUTION OF ONLINE COLLEGE JOB ADS BY OCCUPATIONAL CLUSTER

Occupational cluster	BA+ job ads	Share of BA+ job ads (%)	All job ads	Share of all job ads (%)
Managerial and professional office	10,164	29	14,660	18
STEM	8,819	25	11,762	15
Sales and office support	4,912	14	18,815	23
Healthcare professional and technical	4,685	13	8,902	11
Education	2,940	8	3,728	5
Community services and arts	1,503	4	2,905	4
Food and personal service	843	2	8,435	10
Blue-collar	697	2	9,681	12
Social science	140	<1	145	<1
Healthcare support	110	<1	1,852	2
Total	34,813	100	80,885	100

### **ARKANSAS**











21%

of online job ads for college graduates are for managerial and professional office occupations of online job ads are in the healthcare services industry



Fastest growing occupational cluster for college graduates:

(62% increase in employment between 2010 Q1 and 2013 Q2)

Fastest growing industry sector for college graduates: transportation and utilities services

(114% increase in employment between 2010 Q1 and 2013 Q2)

#### TOP OCCUPATIONAL GROUPS

Rank	Occupational Group
1	Sales representatives, wholesale and manufacturing, except technical and scientific products
2	Registered nurses
3	Medical and health services managers
4	Human resources specialists
5	Sales managers
6	Computer occupations, all other
7	Accountants and auditors
8	Software developers, applications
9	Social and human service assistants
10	First-line supervisors of retail sales workers

Source: Georgetown University Center on Education and the Workforce analysis of Burning Glass job ads data, 2013 Q2.

#### **EMPLOYERS WITH LARGEST ONLINE RECRUITING PRESENCE**

Rank	Employer	Job Ads
1	University of Arkansas	503
2	Arkansas Department of Human Services	156
3	Tyson Foods Inc.	136
4	Verizon Communications Inc.	73
5	Department of Finance and Administration	n 69
6	Sisters of Mercy Health System	65
7	Department of Veterans Affairs	61
8	Windstream Communications	60
9	University of Central Arkansas	45
10	Nuvox Communications Inc.	39
·		

Source: Georgetown University Center on Education and the Workforce analysis of Burning Glass job ads data, 2013 Q2.

#### DISTRIBUTION OF ONLINE COLLEGE JOB ADS BY OCCUPATIONAL CLUSTER

Occupational cluster	BA+ job ads	Share of BA+ job ads (%)	All job ads	Share of all job ads (%)
Managerial and professional office	2,642	30	4,292	15
Healthcare professional and technical	1,581	18	3,563	13
STEM	1,548	18	2,310	8
Sales and office support	1,458	17	6,889	24
Community services and arts	523	6	1,142	4
Education	401	5	521	2
Blue-collar	377	4	5,883	21
Food and personal services	218	2	3,003	11
Healthcare support	41	<1	705	2
Social science	38	<1	38	<1
Total	8,827	100	28,346	100

### . CALIFORNIA











of online job ads for college of online job ads are in the graduates are for managerial and professional office occupations



Fastest growing occupational cluster for college graduates: blue-collar

(23% increase in employment between 2010 Q1 and 2013 Q2)

consulting and business services sector



Fastest growing industry sector for college graduates: leisure and hospitality services (30% increase in employment

between 2010 Q1 and 2013 Q2)

#### TOP OCCUPATIONAL GROUPS

Rank	Occupational Group
1	Software developers, applications
2	Computer occupations, all other
3	Sales representatives, wholesale and manufacturing, except technical and scientific products
4	Accountants and auditors
5	Managers, all other
6	Marketing managers
7	Registered nurses
8	Sales managers
9	Computer systems analysts
10	Medical and health services managers

Source: Georgetown University Center on Education and the Workforce analysis of Burning Glass job ads data, 2013 Q2.

#### EMPLOYERS WITH LARGEST ONLINE RECRUITING PRESENCE

Rank	Employer	Job Ads
1	Kaiser Permanente	1,618
2	Sutter Health	1,453
3	eBay	1,393
4	Deloitte Development LLC	1,173
5	University Of California	1,167
6	Cisco Systems Inc.	895
7	University of Southern California	852
8	Hewlett-Packard	841
9	Accenture	835
10	Qualcomm	785

Source: Georgetown University Center on Education and the Workforce analysis of Burning Glass job ads data, 2013 Q2.

#### DISTRIBUTION OF ONLINE COLLEGE JOB ADS BY OCCUPATIONAL CLUSTER

Occupational cluster	BA+ job ads	Share of BA+ job ads (%)	All job ads	Share of all job ads (%)
Managerial and professional office	90,288	34	116,777	24
STEM	83,793	31	100,639	20
Sales and office support	34,654	13	106,957	22
Healthcare professional and technical	21,893	8	39,674	8
Community services and arts	12,889	5	20,200	4
Education	10,363	4	13,338	3
Food and personal service	5,386	2	41,646	8
Blue-collar	4,964	2	47,280	10
Social science	1,088	<1	1,110	<1
Healthcare support	759	<1	7,961	2
Total	266,077	100	495,582	100

### COLORADO ==









21%

of online job ads for college graduates are for managerial and professional office occupations of online job ads are in the healthcare services industry



1

Fastest growing occupational cluster for college graduates: healthcare professional and technical

(32% increase in employment between 2010 Q1 and 2013 Q2)

Fastest growing industry sector for college graduates: natural resources

(88% increase in employment between 2010 Q1 and 2013 Q2)

#### TOP OCCUPATIONAL GROUPS

Rank	Occupational Group
1	Registered nurses
2	Software developers, applications
3	Computer occupations, all other
4	Sales representatives, wholesale and manufacturing, except technical and scientific products
5	Medical and health services managers
6	Computer systems analysts
7	Accountants and auditors
8	Managers, all other
9	Sales managers
10	Financial managers

Source: Georgetown University Center on Education and the Workforce analysis of Burning Glass job ads data, 2013 Q2.

#### EMPLOYERS WITH LARGEST ONLINE RECRUITING PRESENCE

Rank	Employer	Job Ads
1	Centura Health	1,417
2	State of Colorado	1,367
3	Dish Network	439
4	University of Colorado Denver	400
5	University of Colorado	240
6	Exempla Healthcare	207
7	Porter Adventist Hospital	206
8	University of Colorado Hospital	182
9	Hospital Corporation of America	176
10	CenturyLink	174

Source: Georgetown University Center on Education and the Workforce analysis of Burning Glass job ads data, 2013 Q2.

#### DISTRIBUTION OF ONLINE COLLEGE JOB ADS BY OCCUPATIONAL CLUSTER

Occupational cluster	BA+ job ads	Share of BA+ job ads (%)	All job ads	Share of all job ads (%)
Managerial and professional office	14,739	31	19,845	19
STEM	12,763	26	16,111	16
Sales and office support	6,421	13	21,942	21
Healthcare professional and technical	6,200	13	10,785	10
Education	2,657	6	3,384	3
Community services and arts	2,190	5	3,758	4
Food and personal services	1,724	4	12,126	12
Blue-collar	1,128	2	13,231	13
Healthcare support	179	<1	2,421	2
Social science	171	<1	173	<1
Total	48,172	100	103,810	100



# **CONNECTICUT**











of online job ads for college graduates are for managerial and professional office occupations

of online job ads are in the consulting and business services sector





Fastest growing occupational cluster for college graduates:: food and personal service

(73% increase in employment between 2010 Q1 and 2013 Q2) Fastest growing industry sector for college graduates: construction

(92% increase in employment between 2010 Q1 and 2013 Q2)

#### TOP OCCUPATIONAL GROUPS

Rank	Occupational Group
1	Computer occupations, all other
2	Software developers, applications
3	Sales representatives, wholesale and manufacturing, except technical and scientific products
4	Accountants and auditors
5	Registered nurses
6	Managers, all other
7	Financial managers
8	Financial analysts
9	Computer systems analysts
10	Medical and health services managers

Source: Georgetown University Center on Education and the Workforce analysis of Burning Glass job ads data, 2013 Q2.

#### EMPLOYERS WITH LARGEST ONLINE RECRUITING PRESENCE

Rank	Employer	Job Ads
1	General Electric Company	456
2	United Technologies Corporation	449
3	Yale-New Haven Health System	370
4	Yale University	349
5	Cigna Corporation	253
6	UnitedHealth Group	224
7	Travelers Insurance	224
8	Deloitte Development LLC	211
9	The Hartford Financial Group	211
10	Hartford Hospital	127

Source: Georgetown University Center on Education and the Workforce analysis of Burning Glass job ads data, 2013 Q2.

#### DISTRIBUTION OF ONLINE COLLEGE JOB ADS BY OCCUPATIONAL CLUSTER

Occupational cluster	BA+ job ads	Share of BA+ job ads (%)	All job ads	Share of all job ads (%)
Managerial and professional office	10,342	36	12,807	24
STEM	6,659	23	8,080	15
Sales and office support	4,245	15	12,427	23
Healthcare professional and technical	3,064	11	4,768	9
Education	1,484	5	1,881	3
Community services and arts	1,323	5	2,297	4
Food and personal services	830	3	5,107	9
Blue-collar	577	2	5,839	11
Social science	113	<1	123	<1
Healthcare support	64	<1	917	2
Total	28,701	100	54,246	100

### **DELAWARE**



### 50% OF ONLINE JOB ADS SEEK COLLEGE GRADUATES









of online job ads for college graduates are for managerial and professional office occupations of online job ads are in the financial services sector







Fastest growing industry sector for college graduates: leisure and hospitality services (115% increase in employment

between 2010 Q1 and 2013 Q2)

(83% increase in employment between 2010 Q1 and 2013 Q2)

#### TOP OCCUPATIONAL GROUPS

Rank	Occupational Group
1	Software developers, applications
2	Computer occupations, all other
3	Financial analysts
4	Computer systems analysts
5	Accountants and auditors
6	Managers, all other
7	Medical and health services managers
8	Financial managers
9	Management analysts
10	Sales representatives, wholesale and manufacturing, except technical and scientific products

Source: Georgetown University Center on Education and the Workforce analysis of Burning Glass job ads data, 2013 Q2.

#### **EMPLOYERS WITH LARGEST ONLINE RECRUITING PRESENCE**

Rank	Employer	Job Ads
1	JP Morgan Chase Company	490
2	Capital One	197
3	Christiana Care	195
4	DuPont	174
5	State of Delaware	85
6	University of Delaware	77
7	Citi	50
8	AstraZeneca	49
9	Bayhealth Medical Center	40
10	Barclays	38

Source: Georgetown University Center on Education and the Workforce analysis of Burning Glass job ads data, 2013 Q2.

#### DISTRIBUTION OF ONLINE COLLEGE JOB ADS BY OCCUPATIONAL CLUSTER

Occupational cluster	BA+ job ads	Share of BA+ job ads (%)	All job ads	Share of all job ads (%)
Managerial and professional office	2,440	33	3,124	21
STEM	2,310	31	2,874	20
Healthcare professional and technical	869	12	1,385	9
Sales and office support	785	11	3,173	22
Community services and arts	286	4	521	4
Education	255	3	332	2
Food and personal services	192	3	1,481	10
Blue-collar	159	2	1,541	10
Social science	35	<1	35	<1
Healthcare support	5	<1	265	2
Total	7,336	100	14,731	100

<sup>\*</sup> Delaware's high rank is due to the high concentration of corporations in the state, because of the state's favorable tax structure, generating increased demand for college talent.











23%

of online job ads for college graduates are for managerial and professional office occupations of online job ads are in the healthcare services sector





Fastest growing occupational cluster for college graduates: food and personal service (34% increase in employment

(34% increase in employment between 2010 Q1 and 2013 Q2)

Fastest growing industry sector for college graduates: leisure and hospitality services (74% increase in employment between 2010 Q1 and 2013 Q2)

#### TOP OCCUPATIONAL GROUPS

Rank	Occupational Group
1	Registered nurses
2	Software developers, applications
3	Sales representatives, wholesale and manufacturing, except technical and scientific products
4	Medical and health services managers
5	Accountants and auditors
6	Computer occupations, all other
7	Sales managers
8	Computer systems analysts
9	Financial managers
10	Managers, all other

Source: Georgetown University Center on Education and the Workforce analysis of Burning Glass job ads data, 2013 Q2.

#### EMPLOYERS WITH LARGEST ONLINE RECRUITING PRESENCE

Rank	Employer	Job Ads
1	Hospital Corporation of America	596
2	Charter Schools USA	472
3	Verizon Communications Inc.	346
4	Citigroup	289
5	Nova Southeastern University	273
6	Baycare Health System	260
7	University of Florida	234
8	Baptist Health South Florida	223
9	Deloitte Development LLC	207
10	Automatic Data Processing Inc.	200

Source: Georgetown University Center on Education and the Workforce analysis of Burning Glass job ads data, 2013 Q2.

#### DISTRIBUTION OF ONLINE COLLEGE JOB ADS BY OCCUPATIONAL CLUSTER

Occupational cluster	BA+ job ads	Share of BA+ job ads (%)	All job ads	Share of all job ads (%)
Managerial and professional	26,430	33	38,629	19
STEM	15,658	19	21,200	10
Sales and office support	13,793	17	53,546	26
Healthcare professional and technical	12,270	15	24,877	12
Education	4,285	5	5,117	3
Community services and arts	3,512	4	6,523	3
Food and personal services	2,576	3	23,052	11
Blue-collar	2,071	3	25,447	12
Healthcare support	328	<1	5,155	3
Social science	253	<1	255	<1
Grand total	81,176	100	203,801	100













of online job ads for college of online job graduates are for managerial and professional office occupations services sec



Fastest growing occupational cluster for college graduates: blue-collar

(32% increase in employment between 2010 Q1 and 2013 Q2)



of online job ads are in the consulting and business services sector



Fastest growing industry sector for college graduates: construction

(45% increase in employment between 2010 Q1 and 2013 Q2)

#### TOP OCCUPATIONAL GROUPS

Rank	Occupational Group
1	Software developers, applications
2	Computer occupations, all other
3	Computer systems analysts
4	Sales representatives, wholesale and manufacturing, except technical and scientific products
5	Accountants and auditors
6	Managers, all other
7	Registered nurses
8	Sales managers
9	Financial managers
10	Marketing managers

Source: Georgetown University Center on Education and the Workforce analysis of Burning Glass job ads data, 2013 Q2.

#### EMPLOYERS WITH LARGEST ONLINE RECRUITING PRESENCE

Rank	Employer	Job Ads
1	WellStar Health System	557
2	Accenture	419
3	Automatic Data Processing Inc.	346
4	University of Georgia	330
5	SunTrust Bank	308
6	Emory University	263
7	Deloitte Development LLC	243
8	Coca-Cola Enterprises Inc.	230
9	Verizon Communications Inc.	226
10	AT&T	225

Source: Georgetown University Center on Education and the Workforce analysis of Burning Glass job ads data, 2013 Q2.

#### DISTRIBUTION OF ONLINE COLLEGE JOB ADS BY OCCUPATIONAL CLUSTER

Occupational cluster	BA+ job ads	Share of BA+ job ads (%)	All job ads	Share of all job ads (%)
Managerial and professional office	19,150	32	25,631	20
STEM	16,845	29	20,733	16
Sales and office support	9,198	16	28,696	23
Healthcare professional and technical	5,627	10	10,912	9
Education	2,602	4	3,246	3
Community services and arts	2,566	4	4,124	3
Food and personal service	1,431	2	11,521	9
Blue-collar	1,390	2	19,578	15
Social science	163	<1	164	<1
Healthcare support	131	<1	2,149	2
Total	59,103	100	126,754	100





## 39% OF ONLINE JOB ADS SEEK COLLEGE GRADUATES







19%

of online job ads for college graduates are for managerial and professional office occupations of online job ads are in consulting and business services sector





Fastest growing occupational cluster for college graduates: managerial and professional office

(21% increase in employment between 2010 Q1 and 2013 Q2)

Fastest growing industry sector for college graduates: : transportation and utilities (37% increase in employment between 2010 Q1 and 2013 Q2)

#### TOP OCCUPATIONAL GROUPS

Rank	Occupational Group
1	Computer occupations, all other
2	Medical and health services managers
3	Sales representatives, wholesale and manufacturing, except technical and scientific products
4	First-line supervisors of retail sales workers
5	Software developers, applications
6	Accountants and auditors
7	Retail salespersons
8	Management analysts
9	Sales managers
10	Financial managers

Source: Georgetown University Center on Education and the Workforce analysis of Burning Glass job ads data, 2013 Q2.

#### EMPLOYERS WITH LARGEST ONLINE RECRUITING PRESENCE

Rank	Employer	Job Ads
1	University of Hawaii	241
2	State of Hawaii	141
3	Kaiser Permanente	63
4	Hawaii Medical Association	59
5	Hawaii Health Systems	54
6	Wilcox Memorial Hospital	49
7	Science Applications International Corporation	48
8	Kamehameha Schools	41
9	UnitedHealth Group	41
10	Verizon Communications Inc.	38

Source: Georgetown University Center on Education and the Workforce analysis of Burning Glass job ads data, 2013 Q2.

#### DISTRIBUTION OF ONLINE COLLEGE JOB ADS BY OCCUPATIONAL CLUSTER

Occupational cluster	BA+ job ads	Share of BA+ job ads (%)	All job ads	Share of all job ads (%)
Managerial and professional office	1,323	31	1,885	17
STEM	929	22	1,238	11
Sales and office support	687	16	3,018	28
Healthcare professional and technical	504	12	1,185	11
Education	280	7	332	3
Community services and arts	241	6	444	4
Food and personal service	192	4	1,491	14
Blue-collar	74	2	1,062	10
Social science	34	1	34	<1
Healthcare support	29	1	259	2
Total	4,293	100	10,948	100

### **IDAHO**











of online job ads are in the education services sector

of online job ads are for managerial and professional office occupations

369

Fastest growing occupational cluster for college graduates: managerial and professional office

(36% increase in employment between 2010 Q1 and 2013 Q2)



**-**

Fastest growing industry sector for college graduates: healthcare services

(44% increase in employment between 2010 Q1 and 2013 Q2)

#### TOP OCCUPATIONAL GROUPS

Rank	Occupational Group
1	Software developers, applications
2	Registered nurses
3	Medical and health services managers
4	Sales representatives, wholesale and manufacturing, except technical and scientific products
5	Computer occupations, all other
6	Financial managers
7	Sales managers
8	Managers, all other
9	Computer systems analysts
10	Registered nurses

Source: Georgetown University Center on Education and the Workforce analysis of Burning Glass job ads data, 2013 Q2.

#### EMPLOYERS WITH LARGEST ONLINE RECRUITING PRESENCE

Rank	Employer	Job Ads
1	Micron Technology	108
2	University of Idaho	91
3	Boise State University	90
4	Saint Alphonsus Medical Center	64
5	Idaho State University	54
6	Hewlett-Packard	49
7	Micron Technology Inc.	41
8	UnitedHealth Group	35
9	Brigham Young University Idaho	33
10	Monsanto	31

Source: Georgetown University Center on Education and the Workforce analysis of Burning Glass job ads data, 2013 Q2.

#### DISTRIBUTION OF ONLINE COLLEGE JOB ADS BY OCCUPATIONAL CLUSTER

Occupational cluster	BA+ job ads	Share of BA+ job ads (%)	All job ads	Share of all job ads (%)
Managerial and professional	1,616	24	2,688	12
STEM	1,097	16	1,532	7
Sales and office support	1,088	16	5,946	27
Healthcare professional and technical	957	14	1,819	8
Education	867	13	1,072	5
Community services and arts	486	7	862	4
Blue-collar	246	4	4,466	20
Food and personal service	242	4	3,050	14
Social science	38	1	38	<1
Healthcare support	32	<1	633	3
Grand total	6,669	100	22,106	100













of online job ads are for managerial and professional office occupations



Fastest growing occupational cluster for college graduates: blue-collar

(40% increase in employment between 2010 Q1 and 2013 Q2)



of online job ads are in the consulting and business services sector



Fastest growing industry sector for college graduates: construction

(50% increase in employment between 2010 Q1 and 2013 Q2)

#### TOP OCCUPATIONAL GROUPS

Rank	Occupational Group
1	Software developers, applications
2	Computer occupations, all other
3	Accountants and auditors
4	Sales representatives, wholesale and manufacturing, except technical and scientific products
5	Computer systems analysts
6	Sales managers
7	Managers, all other
8	Financial managers
9	Registered nurses
10	Financial analysts

Source: Georgetown University Center on Education and the Workforce analysis of Burning Glass job ads data, 2013 Q2.

#### **EMPLOYERS WITH LARGEST ONLINE RECRUITING PRESENCE**

Rank	Employer	Job Ads
1	Accenture	579
2	Motorola Inc.	342
3	Zurich Assurance Ltd	340
4	Advocate Health System	305
5	Automatic Data Processing Inc.	304
6	Deloitte Development LLC	281
7	University Of Illinois	279
8	JP Morgan Chase Company	260
9	Blue Cross And Blue Shield Association	250
10	Sears	235

Source: Georgetown University Center on Education and the Workforce analysis of Burning Glass job ads data, 2013 Q2.

#### DISTRIBUTION OF ONLINE COLLEGE JOB ADS BY OCCUPATIONAL CLUSTER

Occupational cluster	BA+ job ads	Share of BA+ job ads (%)	All job ads	Share of all job ads (%)
Managerial and professional office	30,076	35	37,699	23
STEM	22,343	26	26,987	17
Sales and office support	12,379	14	35,718	22
Healthcare professional and technical	6,281	7	11,152	7
Education	6,088	7	7,482	5
Community services and arts	4,295	5	6,763	4
Blue-collar	1,924	2	18,757	12
Food and personal service	1,758	2	13,234	8
Social science	373	<1	376	<1
Healthcare support	211	<1	2,797	2
Grand total	85,728	100	160,965	100

# INDIANA









of online job ads are for managerial and professional office occupations



Fastest growing occupational cluster for college graduates: STEM

(46% increase in employment between 2010 Q1 and 2013 Q2)



of online job ads are in the consulting and business services sector



Fastest growing industry sector for college graduates: financial services

(78% increase in employment between 2010 Q1 and 2013 Q2)

#### TOP OCCUPATIONAL GROUPS

Rank	Occupational Group
1	Sales representatives, wholesale and manufacturing, except technical and scientific products
2	Software developers, applications
3	Accountants and auditors
4	Computer occupations, all other
5	Registered nurses
6	Medical and health services managers
7	Mechanical engineers
8	Sales managers
9	Financial managers
10	Computer systems analysts

Source: Georgetown University Center on Education and the Workforce analysis of Burning Glass job ads data, 2013 Q2.

#### EMPLOYERS WITH LARGEST ONLINE RECRUITING PRESENCE

Rank	Employer	Job Ads
1	Indiana University	241
2	Indiana University Northwest	154
3	Baker Hughes	146
4	Indiana University Health	100
5	Community Healthcare System	99
6	University of Notre Dame	96
7	Purdue University	96
8	ITT Educational Services, Inc.	94
9	Tri Force	90
10	Zimmer Holdings Inc.	82

Source: Georgetown University Center on Education and the Workforce analysis of Burning Glass job ads data, 2013 Q2.

#### DISTRIBUTION OF ONLINE COLLEGE JOB ADS BY OCCUPATIONAL CLUSTER

Occupational cluster	BA+ job ads	Share of BA+ job ads (%)	All job ads	Share of all job ads (%)
Managerial and professional office	7,300	29	11,011	16
STEM	5,940	24	7,852	12
Sales and office support	4,187	17	16,348	24
Healthcare professional and technical	2,902	12	5,367	8
Education	1,666	7	2,127	3
Community services and arts	1,339	5	2,584	4
Blue- collar	1,034	4	13,337	20
Food and personal service	613	2	7,042	10
Social science	90	<1	96	<1
Healthcare support	76	<1	1,361	2
Grand total	25,147	100	67,125	100













of online job ads are in the of online job ads are for managerial and professional office occupations



Fastest growing occupational cluster for college graduates: managerial and professional office

(25% increase in employment between 2010 Q1 and 2013 Q2)



healthcare services sector



Fastest growing industry sector for college graduates: financial services

(64% increase in employment between 2010 Q1 and 2013 Q2)

#### TOP OCCUPATIONAL GROUPS

Rank	Occupational Group
1	Software developers, applications
2	Computer occupations, all other
3	Registered nurses
4	Sales representatives, wholesale and manufacturing, except technical and scientific products
5	Accountants and auditors
6	Computer systems analysts
7	Medical and health services managers
8	Managers, all other
9	Sales managers
10	Human resources specialists

Source: Georgetown University Center on Education and the Workforce analysis of Burning Glass job ads data, 2013 Q2.

#### EMPLOYERS WITH LARGEST ONLINE RECRUITING PRESENCE

Rank	Employer	Job Ads
1	Rockwell Collins Inc.	240
2	Wells Fargo	139
3	Iowa State University	127
4	University of Iowa	126
5	Catholic Health Initiatives	123
6	Iowa Memorial Union	119
7	Principal Financial Group	94
8	Aegon Equity Group	87
9	HNI Corporation	84
10	Mercy Medical Center	82

Source: Georgetown University Center on Education and the Workforce analysis of Burning Glass job ads data, 2013 Q2.

#### DISTRIBUTION OF ONLINE COLLEGE JOB ADS BY OCCUPATIONAL CLUSTER

Occupational cluster	BA+ job ads	Share of BA+ job ads (%)	All job ads	Share of all job ads (%)
Managerial and professional office	5,521	28	7,975	15
STEM	4,488	23	6,285	11
Sales and office support	2,936	15	12,439	23
Healthcare professional and technical	2,861	14	5,273	10
Community services and arts	1,378	7	2,506	5
Education	1,170	6	1,430	3
Blue-collar	767	4	11,706	21
Food and personal service	554	3	5,783	11
Social science	68	<1	70	<1
Healthcare support	55	<1	1,206	2
Grand total	19,798	100	54,673	100

### **KANSAS**











of online job ads are for managerial and professional office occupations



Fastest growing occupational cluster for college graduates:

(81% increase in employment between 2010 Q1 and 2013 Q2)



of online job ads are in the consulting and business services sector



Fastest growing industry sector for college graduates: government services

(41% increase in employment between 2010 Q1 and 2013 Q2)

#### TOP OCCUPATIONAL GROUPS

Rank	Occupational Group
1	Registered nurses
2	Software developers, applications
3	Accountants and auditors
4	Sales representatives, wholesale and manufacturing, except technical and scientific products
5	Medical and health services managers
6	Computer occupations, all other
7	Sales managers
8	Financial managers
9	Managers, all other
10	Electrical engineers

Source: Georgetown University Center on Education and the Workforce analysis of Burning Glass job ads data, 2013 Q2.

#### EMPLOYERS WITH LARGEST ONLINE RECRUITING PRESENCE

Rank	Employer	Job Ads
1	Koch Industries, Inc.	205
2	Black & Veatch	181
3	University of Kansas	157
4	Hospital Corporation of America	94
5	Via Christi Health	77
6	Verizon Communications Inc.	70
7	Kiewit Company	69
8	Nonprofit Connect	66
9	Via Christi Clinic	63
10	AGCO Corporation	58

Source: Georgetown University Center on Education and the Workforce analysis of Burning Glass job ads data, 2013 Q2.

#### DISTRIBUTION OF ONLINE COLLEGE JOB ADS BY OCCUPATIONAL CLUSTER

Occupational cluster	BA+ job ads	Share of BA+ job ads (%)	All job ads	Share of all job ads (%)
Managerial and professional office	4,612	29	6,552	17
STEM	3,082	19	4,341	11
Sales and office support	2,370	15	8,787	23
Healthcare professional and technical	2,144	14	3,783	10
Education	1,752	11	2,128	6
Community services and arts	883	6	1,741	5
Blue-collar	484	3	6,389	17
Food and personal service	385	2	3,535	9
Social science	64	<1	65	<1
Healthcare support	55	<1	914	2
Grand total	15,831	100	38,235	100













of online job ads are for managerial and professional office occupations



Fastest growing occupational cluster for college graduates: food and personal service

(62% increase in employment between 2010 Q1 and 2013 Q2)



of online job ads are in the healthcare services sector



Fastest growing industry sector for college graduates: personal services

(92% increase in employment between 2010 Q1 and 2013 Q2)

#### TOP OCCUPATIONAL GROUPS

Rank	Occupational Group
1	Registered nurses
2	Sales representatives, wholesale and manufacturing, except technical and scientific products
3	Software developers, applications
4	Medical and health services managers
5	Computer occupations, all other
6	Accountants and auditors
7	Human resources specialists
8	Financial managers
9	Computer systems analysts
10	Sales managers

Source: Georgetown University Center on Education and the Workforce analysis of Burning Glass job ads data, 2013 Q2.

#### EMPLOYERS WITH LARGEST ONLINE RECRUITING PRESENCE

Rank	Employer	Job Ads
1	CompBenefits	274
2	Kentucky Community and Technical College System	204
3	Jewish Hospital & St. Mary's HealthCare	202
4	University of Louisville	182
5	University of Kentucky	180
6	University of Kentucky Chandler Hospita	l 169
7	Samaritan Hospital	160
8	Eastern Kentucky University	148
9	Humana Inc.	127
10	Catholic Health Initiatives	115

Source: Georgetown University Center on Education and the Workforce analysis of Burning Glass job ads data, 2013 Q2.

#### DISTRIBUTION OF ONLINE COLLEGE JOB ADS BY OCCUPATIONAL CLUSTER

Occupational cluster	BA+ job ads	Share of BA+ job ads (%)	All job ads	Share of all job ads (%)
Managerial and professional office	4,523	30	6,627	16
STEM	2,892	19	4,011	10
Sales and office support	2,335	16	10,473	25
Healthcare professional and technical	2,328	15	4,602	11
Education	914	6	1,102	3
Community services and arts	877	6	1,610	4
Food and personal service	573	4	4,513	11
Blue-collar	498	3	7,568	18
Social science	70	<1	70	<1
Healthcare support	22	<1	1,235	3
Grand total	15,032	100	41,811	100

### **L** LOUISIANA













of online job are for managerial and professional office occupations of online job ads are in the healthcare services sector



Fastest growing occupational cluster for college graduates: community services and arts (35% increase in employment between 2010 Q1 and 2013 Q2)

\*The industry growth for Louisiana is not included because majority of industries were omitted from the analysis due to small sample size in Current Population Survey (CPS).

#### TOP OCCUPATIONAL GROUPS

Rank	Occupational Group
1	Sales representatives, wholesale and manufacturing, except technical and scientific products
2	Accountants and auditors
3	Registered nurses
4	Chemical engineers
5	Mechanical engineers
6	Managers, all other
7	Medical and health services managers
8	Electrical engineers
9	Financial managers
10	Software developers, applications

Source: Georgetown University Center on Education and the Workforce analysis of Burning Glass job ads data, 2013 Q2.

#### EMPLOYERS WITH LARGEST ONLINE RECRUITING PRESENCE

Rank	Employer	Job Ads
1	State of Louisiana	799
2	Louisiana State Civil Service	424
3	Ochsner Clinic Foundation	106
4	Blue Cross & Blue Shield Of Louisiana	91
5	Capital One	77
6	CenturyLink	77
7	Jefferson Parish Public School System	68
8	Shell Oil	68
9	General Electric Company	63
10	Charter Schools USA	61

Source: Georgetown University Center on Education and the Workforce analysis of Burning Glass job ads data, 2013 Q2.

#### DISTRIBUTION OF ONLINE COLLEGE JOB ADS BY OCCUPATIONAL CLUSTER

Occupational cluster	BA+ job ads	Share of BA+ job ads (%)	All job ads	Share of all job ads (%)
Managerial and professional office	4,405	29	7,153	15
STEM	3,403	22	4,873	10
Sales and office support	2,536	17	11,946	25
Healthcare professional and technical	1,949	13	4,097	9
Community services and arts	978	6	1,695	4
Education	813	5	960	2
Food and personal service	613	4	5,666	12
Blue-collar	545	4	9,725	21
Social science	52	<1	54	<1
Healthcare support	37	<1	898	2
Grand total	15,331	100	47,067	100













of online job ads are for managerial and professional office occupations



Fastest growing occupational cluster for college graduates: healthcare professional and technical

(27% increase in employment between 2010 Q1 and 2013 Q2)



of online job ads are in the healthcare services sector



Fastest growing industry sector for college graduates: leisure and hospitality (25% increase in employment between 2010 Q1 and 2013 Q2)

#### TOP OCCUPATIONAL GROUPS

Rank	Occupational Group
1	Registered nurses
2	Software developers, applications
3	Sales representatives, wholesale and manufacturing, except technical and scientific products
4	Computer occupations, all other
5	Medical and health services managers
6	Nurse practitioners
7	Accountants and auditors
8	Accountants and auditors
9	First-line supervisors of retail sales workers
10	Financial managers

Source: Georgetown University Center on Education and the Workforce analysis of Burning Glass job ads data, 2013 Q2.

#### EMPLOYERS WITH LARGEST ONLINE RECRUITING PRESENCE

Rank	Employer	Job Ads
1	MaineHealth	173
2	University of Maine System	68
3	Eastern Maine Healthcare Systems	58
4	The Jackson Laboratory	47
5	UnumProvident Corporation	46
6	IDEXX Laboratories, Inc.	41
7	L.L. Bean	41
8	CME Group	32
9	New York Mercantile Exchange	30
10	Sweetser	28

Source: Georgetown University Center on Education and the Workforce analysis of Burning Glass job ads data, 2013 Q2.

#### DISTRIBUTION OF ONLINE COLLEGE JOB ADS BY OCCUPATIONAL CLUSTER

Occupational cluster	BA+ job ads	Share of BA+ job ads (%)	All job ads	Share of all job ads (%)
Managerial and professional office	1,480	25	2,146	15
Healthcare professional and technical	1,149	19	2,112	15
Education	1,017	17	1,196	8
STEM	800	13	1,084	8
Sales and office support	673	11	3,043	21
Community services and arts	559	9	991	7
Food and personal service	183	3	1,508	11
Blue-collar	117	2	1,728	12
Social science	25	<1	25	<1
Healthcare support	7	<1	400	3
Grand total	6,010	100	14,233	100

## MARYLAND B











of online job ads are for managerial and professional office occupations



Fastest growing occupational cluster for college graduates: food and personal service

(24% increase in employment between 2010 Q1 and 2013 Q2)



of online job ads are in the consulting and business services sector



Fastest growing industry sector for college graduates: information services

(61% increase in employment between 2010 Q1 and 2013 Q2)

#### TOP OCCUPATIONAL GROUPS

Rank	Occupational Group
1	Software developers, applications
2	Computer occupations, all other
3	Computer systems analysts
4	Registered nurses
5	Sales representatives, wholesale and manufacturing, except technical and scientific products
6	Managers, all other
7	Network and computer systems administrators
8	Accountants and auditors
9	Medical and health services managers
10	Information security analysts

Source: Georgetown University Center on Education and the Workforce analysis of Burning Glass job ads data, 2013 Q2.

#### **EMPLOYERS WITH LARGEST ONLINE RECRUITING PRESENCE**

Rank	Employer	Job Ads
1	General Dynamics	707
2	University of Maryland	537
3	Johns Hopkins University	526
4	Science Applications International Corporation	411
5	Northrop Grumman	387
6	Booz Allen Hamilton Inc.	291
7	ManTech International Corp.	266
8	Johns Hopkins University Applied Physics Laboratory	265
9	CACI International, Inc.	246
10	The Maryland Department of the Environment	232

Source: Georgetown University Center on Education and the Workforce analysis of Burning Glass job ads data, 2013 Q2.

#### DISTRIBUTION OF ONLINE COLLEGE JOB ADS BY OCCUPATIONAL CLUSTER

Occupational cluster	BA+ job ads	Share of BA+ job ads (%)	All job ads	Share of all job ads (%)
STEM	15,396	35	18,870	22
Managerial and professional office	12,771	29	17,018	20
Sales and office support	5,206	12	18,218	22
Healthcare professional and technical	4,351	10	7,569	9
Community services and arts	2,198	5	3,449	4
Education	1,928	4	2,351	3
Food and personal service	1,076	2	7,166	8
Blue-collar	708	2	7,886	9
Social science	228	1	234	<1
Healthcare support	107	<1	1,708	2
Grand total	43,969	100	84,469	100











of online job ads are for managerial and professional office occupations



Fastest growing occupational cluster for college graduates: STEM

(20% increase in employment between 2010 Q1 and 2013 Q2)



of online job ads are in the consulting and business services sector



Fastest growing industry sector for college graduates: government services

(52% increase in employment between 2010 Q1 and 2013 Q2)

#### **TOP OCCUPATIONAL GROUPS**

Rank	Occupational Group
1	Software developers, applications
2	Computer occupations, all other
3	Managers, all other
4	Accountants and auditors
5	Sales representatives, wholesale and manufacturing, except technical and scientific products
6	Computer systems analysts
7	Marketing managers
8	Medical and health services managers
9	Registered nurses
10	Financial managers

Source: Georgetown University Center on Education and the Workforce analysis of Burning Glass job ads data, 2013 Q2.

#### EMPLOYERS WITH LARGEST ONLINE RECRUITING PRESENCE

Rank	Employer	Job Ads
1	Liberty Mutual	626
2	Sterling Life Sciences	558
3	Commonwealth of Massachusetts	493
4	Massachusetts General Hospital	440
5	Partners Healthcare	433
6	Genzyme	375
7	Massachusetts Institute of Technology	369
8	Deloitte Development LLC	357
9	The Bank of New York Mellon	348
10	Harvard University	324

Source: Georgetown University Center on Education and the Workforce analysis of Burning Glass job ads data, 2013 Q2.

#### DISTRIBUTION OF ONLINE COLLEGE JOB ADS BY OCCUPATIONAL CLUSTER

Occupational cluster	BA+ job ads	Share of BA+ job ads (%)	All job ads	Share of all job ads (%)
Managerial and professional office	32,707	35	39,185	26
STEM	26,932	28	31,115	21
Sales and office support	11,347	12	28,044	19
Healthcare professional and technical	7,809	8	12,520	8
Education	6,351	7	7,654	5
Community services and arts	5,223	6	7,570	5
Food and personal service	2,266	2	11,435	8
Blue-collar	1,329	1	10,240	7
Social science	496	1	516	<1
Grand total	94,647	100	150,744	100













of online job ads are for STEM occupations - one of the highest shares in the nation

of online job ads are in consulting and business services





Fastest growing occupational cluster for college graduates: food and personal service

(60% increase in employment between 2010 Q1 and 2013 Q2) Fastest growing industry sector for college graduates: financial services, and consulting and business services

(each with 36% increase in employment between 2010 Q1 and 2013 Q2)

#### **TOP OCCUPATIONAL GROUPS**

Rank	Occupational Group
1	Software developers, applications
2	Computer occupations, all other
3	Mechanical engineers
4	Sales representatives, wholesale and manufacturing, except technical and scientific products
5	Registered nurses
6	Computer systems analysts
7	Electrical engineers
8	Managers, all other
9	Medical and health services managers
10	Accountants and auditors

Source: Georgetown University Center on Education and the Workforce analysis of Burning Glass job ads data, 2013 Q2.

#### EMPLOYERS WITH LARGEST ONLINE RECRUITING PRESENCE

Rank	Employer	Job Ads
1	University of Michigan	818
2	General Motors	556
3	Ford Motor Company	429
4	Spectrum Health	426
5	Michigan State University	419
6	Henry Ford Health System	376
7	Detroit Medical Center	319
8	Deloitte Development LLC	272
9	Chrysler	259
10	Whirlpool Corporation	200

Source: Georgetown University Center on Education and the Workforce analysis of Burning Glass job ads data, 2013 Q2.

#### DISTRIBUTION OF ONLINE COLLEGE JOB ADS BY OCCUPATIONAL CLUSTER

Occupational cluster	BA+ job ads	Share of BA+ job ads (%)	All job ads	Share of all job ads (%)
STEM	17,147	31	21,208	17
Managerial and professional office	15,666	29	21,203	17
Sales and office support	7,586	14	27,543	22
Healthcare professional and technical	5,597	10	10,890	9
Community services and arts	3,007	5	5,208	4
Education	2,729	5	3,348	3
Blue-collar	1,516	3	19,581	16
Food and personal service	1,168	2	11,676	9
Social science	204	<1	208	<1
Healthcare support	124	<1	3,131	3
Grand total	54,744	100	123,996	100













of online job ads are for managerial and professional office occupations



Fastest growing occupational cluster for college graduates: healthcare professional and technical

(44% increase in employment between 2010 Q1 and 2013 Q2)



of online job ads are in the consulting and business services sector



Fastest growing industry sector for college graduates: government services

(71% increase in employment between 2010 Q1 and 2013 Q2)

#### TOP OCCUPATIONAL GROUPS

Rank	Occupational Group
1	Software developers, applications
2	Computer occupations, all other
3	Sales representatives, wholesale and manufacturing, except technical and scientific products
4	Registered nurses
5	Accountants and auditors
6	Managers, all other
7	Computer systems analysts
8	Medical and health services managers
9	Sales managers
10	Management analysts

Source: Georgetown University Center on Education and the Workforce analysis of Burning Glass job ads data, 2013 Q2.

#### EMPLOYERS WITH LARGEST ONLINE RECRUITING PRESENCE

Rank	Employer	Job Ads
1	UnitedHealth Group	1,037
2	University of Minnesota	761
3	Mayo Foundation for Medical Education and Research	459
4	Minnesota Management & Budget	422
5	Target	367
6	Fairview Health Services	333
7	Medtronic	331
8	Minnesota Department of Transportation	268
9	Thomson Reuters	235
10	Xcel Energy Inc.	203

Source: Georgetown University Center on Education and the Workforce analysis of Burning Glass job ads data, 2013 Q2.

#### DISTRIBUTION OF ONLINE COLLEGE JOB ADS BY OCCUPATIONAL CLUSTER

Occupational cluster	BA+ job ads	Share of BA+ job ads (%)	All job ads	Share of all job ads (%)
Managerial and professional office	13,772	31	17,497	19
STEM	10,997	25	14,305	16
Sales and office support	6,187	14	18,949	21
Healthcare professional and technical	4,407	10	7,738	9
Education	3,788	9	4,683	5
Community services and arts	2,334	5	4,024	4
Blue-collar	1,080	2	12,391	14
Food and personal service	1,051	2	8,161	9
Social science	371	1	378	<1
Healthcare support	127	<1	1,834	2
Grand total	44,134	100	90,051	100

# MISSISSIPPI X









of online job ads are for of online job ads are the in managerial and professional the healthcare services sector





Fastest growing occupational cluster for college graduates: managerial and professional office

(47% increase in employment between 2010 Q1 and 2013 Q2)



MOO



Fastest growing industry sector for college graduates: consulting and business services (49% increase in employment between 2010 Q1 and 2013 Q2)

#### TOP OCCUPATIONAL GROUPS

Rank	Occupational Group
1	Registered nurses
2	Medical and health services managers
3	Sales representatives, wholesale and manufacturing, except technical and scientific products
4	First-line supervisors of retail sales workers
5	Customer service representatives
6	Financial managers
7	Nurse practitioners
8	Software developers, applications
9	Computer occupations, all other
10	Sales managers

Source: Georgetown University Center on Education and the Workforce analysis of Burning Glass job ads data, 2013 Q2.

#### **EMPLOYERS WITH LARGEST ONLINE RECRUITING PRESENCE**

Rank	Employer	Job Ads
1	Mississippi State University	127
2	Mississippi Baptist Health Systems	122
3	Cellular South Inc.	96
4	University of Southern Mississippi	69
5	University of Mississippi Medical Center	58
6	University of Mississippi	53
7	Department of Veterans Affairs	51
8	Singing River Health System	45
9	Blue Cross and Blue Shield Association	40
10	Kaplan Inc.	27

Source: Georgetown University Center on Education and the Workforce analysis of Burning Glass job ads data, 2013 Q2.

#### DISTRIBUTION OF ONLINE COLLEGE JOB ADS BY OCCUPATIONAL CLUSTER

Occupational cluster	BA+ job ads	Share of BA+ job ads (%)	All job ads	Share of all job ads (%)
Managerial and professional office	1,795	27	2,948	14
Healthcare professional and technical	1,357	21	2,599	12
Sales and office support	1,119	17	5,177	25
STEM	1,052	16	1,519	7
Education	410	6	474	2
Community services and arts	406	6	767	4
Blue-collar	215	3	4,446	21
Food and personal service	165	3	2,478	12
Social science	33	1	34	<1
Healthcare support	17	<1	491	2
Total	6,569	100	20,933	100

### MISSO



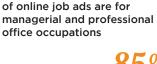








of online job ads are in consulting and business services





Fastest growing occupational cluster for college graduates: STEM

(85% increase in employment between 2010 Q1 and 2013 Q2)



178%

Fastest growing industry sector for college graduates: leisure and hospitality services (178% increase in employment between 2010 Q1 and 2013 Q2)

#### TOP OCCUPATIONAL GROUPS

Rank	Occupational Group
1	Software developers, applications
2	Computer occupations, all other
3	Sales representatives, wholesale and manufacturing, except technical and scientific products
4	Accountants and auditors
5	Registered nurses
6	Computer systems analysts
7	Managers, all other
8	Sales managers
9	Medical and health services managers
10	Financial managers

Source: Georgetown University Center on Education and the Workforce analysis of Burning Glass job ads data, 2013 Q2.

#### EMPLOYERS WITH LARGEST ONLINE RECRUITING PRESENCE

Rank	Employer	Job Ads
1	Mercy	384
2	Monsanto	263
3	Scottrade Inc.	261
4	Express Scripts	246
5	The Boeing Company	236
6	Ascension Health	140
7	Cerner Corporation	134
8	Commerce Bank	132
9	Deloitte Development LLC	127
10	Savvis Inc.	122

Source: Georgetown University Center on Education and the Workforce analysis of Burning Glass job ads data, 2013 Q2.

#### DISTRIBUTION OF ONLINE COLLEGE JOB ADS BY OCCUPATIONAL CLUSTER

Occupational cluster	BA+ job ads	Share of BA+ job ads (%)	All job ads	Share of all job ads (%)
Managerial and professional office	9,186	32	12,554	18
STEM	7,374	26	9,729	14
Sales and office support	4,250	15	15,790	23
Healthcare professional and technical	3,586	12	7,323	11
Community services and arts	1,504	5	2,646	4
Education	1,249	4	1,563	2
Blue-collar	783	3	10,860	16
Food and personal service	629	2	6,648	10
Social science	103	<1	105	<1
Healthcare support	101	<1	1,695	2
Grand total	28,779	100	69,027	100















online job ads are for healthcare professional and technical occupations

of online job ads are in the healthcare services sector





Fastest growing occupational cluster for college graduates: blue-collar

(11% increase in employment between 2010 Q1 and 2013 Q2)

Fastest growing industry sector for college graduates: government services

(40% increase in employment between 2010 Q1 and 2013 Q2)

#### TOP OCCUPATIONAL GROUPS

Rank	Occupational Group
1	Registered nurses
2	Sales representatives, wholesale and manufacturing, except technical and scientific products
3	Medical and health services managers
4	Software developers, applications
5	Nurse practitioners
6	Sales managers
7	First-line supervisors of retail sales workers
8	Accountants and auditors
9	Civil engineers
10	Registered nurses

Source: Georgetown University Center on Education and the Workforce analysis of Burning Glass job ads data, 2013 Q2.

#### EMPLOYERS WITH LARGEST ONLINE RECRUITING PRESENCE

Rank	Employer	Job Ads
1	State of Montana	197
2	Montana State University	98
3	University of Montana	66
4	Billings Clinic	44
5	Providence Health & Services	44
6	Providence Health & Services Burbank	38
7	Department of Veterans Affairs	31
8	St James Healthcare	29
9	St Vincent Healthcare	29
10	Holy Rosary Healthcare	27

Source: Georgetown University Center on Education and the Workforce analysis of Burning Glass job ads data, 2013 Q2.

#### DISTRIBUTION OF ONLINE COLLEGE JOB ADS BY OCCUPATIONAL CLUSTER

Occupational cluster	BA+ job ads	Share of BA+ job ads (%)	All job ads	Share of all job ads (%)
Healthcare professional and technical	1,300	23	2,436	14
Managerial and professional office	1,256	22	1,944	11
Sales and office support	916	16	4,083	23
STEM	770	14	1,057	6
Blue-collar	353	6	3,877	22
Community services and arts	340	6	704	4
Food and personal service	310	6	2,828	16
Education	280	5	359	2
Healthcare support	39	1	470	3
Social science	28	1	28	<1
Grand total	5,592	100%	17,786	100%

### **NEBRASKA**











of online job ads are for managerial and professional office occupations



Fastest growing occupational cluster for college graduates: food and personal service

(119% increase in employment between 2010 Q1 and 2013 Q2)



of online jobs ads are in the consulting and business services sector



Fastest growing industry sector for college graduates: manufacturing

(47% increase in employment between 2010 Q1 and 2013 Q2)

#### TOP OCCUPATIONAL GROUPS

Rank	Occupational Group
1	Software developers, applications
2	Computer occupations, all other
3	Registered nurses
4	Sales representatives, wholesale and manufacturing, except technical and scientific products
5	Computer systems analysts
6	Medical and health services managers
7	Accountants and auditors
8	Managers, all other
9	Human resources specialists
10	Sales managers

Source: Georgetown University Center on Education and the Workforce analysis of Burning Glass job ads data, 2013 Q2.

#### **EMPLOYERS WITH LARGEST ONLINE RECRUITING PRESENCE**

Rank	Employer	Job Ads
1	University of Nebraska	289
2	Nebraska Medical Center	112
3	Good Samaritan Health Systems	92
4	Union Pacific Railroad	83
5	ACI Worldwide	76
6	State of Nebraska	68
7	ConAgra Foods	64
8	First National Bank	59
9	Lincoln National Corporation	52
10	Mutual of Omaha Company	43

Source: Georgetown University Center on Education and the Workforce analysis of Burning Glass job ads data, 2013 Q2.

#### DISTRIBUTION OF ONLINE COLLEGE JOB ADS BY OCCUPATIONAL CLUSTER

Occupational cluster	BA+ job ads	Share of BA+ job ads (%)	All job ads	Share of all job ads (%)
Managerial and professional office	2,910	29	4,231	17
STEM	2,159	21	3,102	12
Sales and office support	1,668	16	5,989	24
Healthcare professional and technical	1,058	10	2,069	8
Education	977	10	1,163	5
Community services and arts	691	7	1,317	5
Blue-collar	332	3	4,454	18
Food and personal service	301	3	2,475	10
Social sciences	67	1	73	<1
Healthcare support	30	<1	488	2
Grand total	10,193	100	25,361	100













of online job ads are for managerial and professional office occupations



Fastest growing occupational cluster for college graduates: food and personal service

(54% increase in employment between 2010 Q1 and 2013 Q2)



of online jobs ads are in the healthcare services sector



Fastest growing industry sector for college graduates: government services

(66% increase in employment between 2010 Q1 and 2013 Q2)

#### TOP OCCUPATIONAL GROUPS

Rank	Occupational Group
1	Registered nurses
2	Sales representatives, wholesale and manufacturing, except technical and scientific products
3	Software developers, applications
4	Accountants and auditors
5	Medical and health services managers
6	Sales managers
7	Computer occupations, all other
8	Financial managers
9	First-line supervisors of retail sales workers
10	General and operations managers

Source: Georgetown University Center on Education and the Workforce analysis of Burning Glass job ads data, 2013 Q2.

#### EMPLOYERS WITH LARGEST ONLINE RECRUITING PRESENCE

Rank	Employer	Job Ads
1	University of Nevada	141
2	Caesar's Entertainment	93
3	State of Nevada	92
4	Dignity Health	81
5	MGM Resorts International	63
6	Bally Technologies	61
7	UnitedHealth Group	60
8	Hospital Corporation of America	51
9	Zappos.com	40
10	Wynn Resort	39

Source: Georgetown University Center on Education and the Workforce analysis of Burning Glass job ads data, 2013 Q2.

#### DISTRIBUTION OF ONLINE COLLEGE JOB ADS BY OCCUPATIONAL CLUSTER

Occupational cluster	BA+ job ads	Share of BA+ job ads (%)	All job ads	Share of all job ads (%)
Managerial and professional office	2,778	31	4,804	17
STEM	1,666	18	2,532	9
Sales and office support	1,439	16	7,056	25
Healthcare professional and technical	1,401	15	2,844	10
Community services and arts	558	6	1,145	4
Education	491	5	632	2
Food and personal service	388	4	5,481	19
Blue-collar	263	3	3,510	12
Social sciences	35	<1	35	<1
Healthcare support	33	<1	531	2
Grand total	9,052	100	28,570	100















of online jobs ads are in the healthcare services sector



Fastest growing occupational cluster for college graduates: blue-collar

(25% increase in employment between 2010 Q1 and 2013 Q2) Fastest growing industry sector for college graduates: transportation and utilities

(36% increase in employment between 2010 Q1 and 2013 Q2)

### TOP OCCUPATIONAL GROUPS

Rank	Occupational Group
1	Software developers, applications
2	Computer occupations, all other
3	Sales representatives, wholesale and manufacturing, except technical and scientific products
4	Registered nurses
5	Medical and health services managers
6	Computer systems analysts
7	Managers, all other
8	Marketing managers
9	Sales managers
10	Nurse practitioners

Source: Georgetown University Center on Education and the Workforce analysis of Burning Glass job ads data, 2013 Q2.

### EMPLOYERS WITH LARGEST ONLINE RECRUITING PRESENCE

Rank	Employer	Job Ads
1	Liberty Mutual	163
2	Dartmouth College	111
3	Dartmouth-Hitchcock Medical Center	87
4	University of New Hampshire	81
5	C&S Wholesale Grocers	56
6	Southern New Hampshire University	53
7	Dell	50
8	Fidelity Brokerage Services	48
9	Elliot Health System	38
10	Hospital Corporation of America	37

Source: Georgetown University Center on Education and the Workforce analysis of Burning Glass job ads data, 2013 Q2.

### DISTRIBUTION OF ONLINE COLLEGE JOB ADS BY OCCUPATIONAL CLUSTER

Occupational cluster	BA+ job ads	Share of BA+ job ads (%)	All job ads	Share of all job ads (%)
Managerial and professional office	1,953	26	2,737	18
STEM	1,573	21	1,992	13
Healthcare professional and technical	1,263	17	2,102	14
Sales and office support	922	12	3,480	22
Education	776	11	944	6
Community services and arts	439	6	721	5
Food and personal service	280	4	1,468	9
Blue-collar	114	2	1,718	11
Social sciences	42	1	42	0
Healthcare support	16	<1	357	2
Grand total	7,378	100	15.561	100

# **NEW JERSEY**









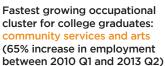




of job ads are for managerial and of online jobs ads are in the professional office occupations

consulting and business services sector







Fastest growing industry sector for college graduates: leisure and hospitality services (70% increase in employment between 2010 Q1 and 2013 Q2)

### TOP OCCUPATIONAL GROUPS

Rank	Occupational Group
1	Software developers, applications
2	Computer occupations, all other
3	Managers, all other
4	Accountants and auditors
5	Sales representatives, wholesale and manufacturing, except technical and scientific products
6	Financial managers
7	Registered nurses
8	Computer systems analysts
9	Marketing managers
10	Sales managers

Source: Georgetown University Center on Education and the Workforce analysis of Burning Glass job ads data, 2013 Q2.

### EMPLOYERS WITH LARGEST ONLINE RECRUITING PRESENCE

Rank	Employer	Job Ads
1	Johnson & Johnson	830
2	Verizon Communications Inc.	490
3	Celgene Corporation	486
4	Automatic Data Processing Inc.	410
5	Novartis	403
6	Accenture	386
7	inVentiv Health	326
8	Bristol-Myers Squibb	306
9	Princeton University	300
10	Prudential	246

Source: Georgetown University Center on Education and the Workforce analysis of Burning Glass job ads data, 2013 Q2.

### DISTRIBUTION OF ONLINE COLLEGE JOB ADS BY OCCUPATIONAL CLUSTER

Occupational cluster	BA+ job ads	Share of BA+ job ads (%)	All job ads	Share of all job ads (%)
Managerial and professional office	23,555	37	28,720	27
STEM	19,196	31	22,590	21
Sales and office support	7,742	12	22,548	21
Healthcare professional and technical	4,402	7	7,364	7
Education	3,107	5	3,823	4
Community services and arts	2,338	4	3,769	3
Food and personal service	1,237	2	8,222	8
Blue-collar	980	2	8,449	8
Social sciences	172	<1	175	<1
Healthcare support	169	<1	2,135	2
Grand total	62,898	100	107,795	100

### NEW MEXICO













of online job ads are for managerial and professional office occupations of online jobs ads are in the education services sector



Fastest growing occupational cluster for college graduates: education

(42% increase in employment between 2010 Q1 and 2013 Q2)

### TOP OCCUPATIONAL GROUPS

Rank	Occupational Group
1	Registered nurses
2	Medical and health services managers
3	Sales representatives, wholesale and manufacturing, except technical and scientific products
4	Middle school teachers, except special and career/technical education
5	Software developers, applications
6	Nurse practitioners
7	Financial managers
8	Sales managers
9	Computer occupations, all other
10	Accountants and auditors

Source: Georgetown University Center on Education and the Workforce analysis of Burning Glass job ads data, 2013 Q2.

### **EMPLOYERS WITH LARGEST ONLINE RECRUITING PRESENCE**

Rank	Employer	Job Ads
1	Presbyterian Healthcare Services	367
2	Albuquerque Public Schools	231
3	University of New Mexico	230
4	Sandia Corporation	72
5	Indian Health Service	55
6	New Mexico State University	50
7	Los Alamos National Laboratory	43
8	Department of Veterans Affairs	42
9	Health Care Service Corporation	41
10	Santa Fe Public Schools	39

Source: Georgetown University Center on Education and the Workforce analysis of Burning Glass job ads data, 2013 Q2.

### DISTRIBUTION OF ONLINE COLLEGE JOB ADS BY OCCUPATIONAL CLUSTER

Occupational cluster	BA+ job ads	Share of BA+ job ads (%)	All job ads	Share of all job ads (%)
Managerial and professional office	1,928	24	3,195	15
Healthcare professional and technical	1,920	24	3,486	16
STEM	1,197	15	1,744	8
Education	1,058	13	1,216	6
Sales and office support	918	12	4,553	21
Community services and arts	487	6	981	5
Blue-collar	195	2	3,224	15
Food and personal service	176	2	2,213	10
Social sciences	43	1	45	<1
Healthcare support	22	<1	581	3
Grand total	7,944	100	21,238	100

<sup>\*</sup> The industry growth for New Mexico is not included because majority of industries were omitted from the analysis due to small sample size in Current Population Survey (CPS).

### NEW YORK












of online job ads are for managerial and professional office occupations



Fastest growing occupational cluster for college graduates: community services and arts (27% increase in employment between 2010 Q1 and 2013 Q2)



of online jobs ads are in the consulting and business services sector



Fastest growing industry sector for college graduates: leisure and hospitality services (54% increase in employment between 2010 Q1 and 2013 Q2)

### TOP OCCUPATIONAL GROUPS

Rank	Occupational Group
1	Software developers, applications
2	Computer occupations, all other
3	Financial managers
4	Sales representatives, wholesale and manufacturing, except technical and scientific products
5	Accountants and auditors
6	Managers, all other
7	Registered nurses
8	Sales managers
9	Computer systems analysts
10	Marketing managers

Source: Georgetown University Center on Education and the Workforce analysis of Burning Glass job ads data, 2013 Q2.

### **EMPLOYERS WITH LARGEST ONLINE RECRUITING PRESENCE**

Rank	Employer	Job Ads
1	IBM	1,282
2	JP Morgan Chase & Company	1,219
3	Citigroup	872
4	Columbia University	831
5	North Shore Long Island Jewish Health System	782
6	SUNY	740
7	Thomson Reuters	697
8	Morgan Stanley	569
9	Deloitte Development LLC	568
10	Accenture	559

Source: Georgetown University Center on Education and the Workforce analysis of Burning Glass job ads data, 2013 Q2.

### DISTRIBUTION OF ONLINE COLLEGE JOB ADS BY OCCUPATIONAL CLUSTER

Occupational cluster	BA+ job ads	Share of BA+ job ads (%)	All job ads	Share of all job ads (%)
Managerial and professional office	51,162	40	61,729	29
STEM	31,851	25	38,078	18
Sales and office support	18,406	14	45,638	22
Healthcare professional and technical	9,827	8	16,003	8
Community services and arts	8,365	6	11,452	5
Education	4,677	4	5,675	3
Food and personal service	2,336	2	13,666	6
Blue-collar	1,866	1	15,452	7
Social sciences	419	<1	423	<1
Healthcare support	186	<1	3,108	1
Grand total	129,095	100	211,224	100



## NORTH CAROLINA -



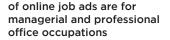








of online jobs ads are in the consulting and business



services sector





Fastest growing occupational cluster for college graduates:

(55% increase in employment between 2010 Q1 and 2013 Q2) Fastest growing industry sector for college graduates:: information services

(75% increase in employment between 2010 Q1 and 2013 Q2)

### TOP OCCUPATIONAL GROUPS

Rank	Occupational Group
1	Software developers, applications
2	Computer occupations, all other
3	Registered nurses
4	Sales representatives, wholesale and manufacturing, except technical and scientific products
5	Computer systems analysts
6	Medical and health services managers
7	Accountants and auditors
8	Managers, all other
9	Human resources specialists
10	Sales managers

Source: Georgetown University Center on Education and the Workforce analysis of Burning Glass job ads data, 2013 Q2.

### EMPLOYERS WITH LARGEST ONLINE RECRUITING PRESENCE

Rank	Employer	Job Ads
1	University of North Carolina	1
2	Duke University	2
3	BB&T Corporation	3
4	North Carolina State University	4
5	Wake Forest Baptist Health	5
6	Moses Cone Health System	6
7	Time Warner Cable	7
8	WakeMed Health and Hospitals	8
9	Cisco Systems Inc.	9
10	Compass Group	10

Source: Georgetown University Center on Education and the Workforce analysis of Burning Glass job ads data, 2013 Q2.

### DISTRIBUTION OF ONLINE COLLEGE JOB ADS BY OCCUPATIONAL CLUSTER

Occupational cluster	BA+ job ads	Share of BA+ job ads (%)	All job ads	Share of all job ads (%)
Managerial and professional office	14,842	30	20,287	19
STEM	14,017	29	18,176	17
Sales and office support	6,360	13	23,490	22
Healthcare professional and technical	6,031	12	11,337	11
Education	3,030	6	3,615	3
Community services and arts	2,278	5	3,703	3
Food and personal service	1,310	3	9,806	9
Blue-collar	1,018	2	13,850	13
Social sciences	164	<1	164	<1
Healthcare support	129	<1	2,191	2
Grand total	49,179	100	106,619	100

## NORTH DAKOTA











18%

of online job ads are for managerial and professional office occupations of online jobs ads are in the education services sector





Fastest growing occupational cluster for college graduates: sales and office support

(71% increase in employment between 2010 Q1 and 2013 Q2)

Fastest growing industry sector for college graduates: : natural resources

(66% increase in employment between 2010 Q1 and 2013 Q2)

### TOP OCCUPATIONAL GROUPS

Rank	Occupational Group
1	Sales representatives, wholesale and manufacturing, except technical and scientific products
2	Software developers, applications
3	Accountants and auditors
4	Medical and health services managers
5	Registered nurses
6	Civil engineers
7	Sales managers
8	Computer occupations, all other
9	Nurse practitioners
10	Social workers, all other

Source: Georgetown University Center on Education and the Workforce analysis of Burning Glass job ads data, 2013 Q2.

### **EMPLOYERS WITH LARGEST ONLINE RECRUITING PRESENCE**

Rank	Employer	Job Ads
1	North Dakota State University	285
2	Catholic Health Initiatives	34
3	St Alexius Medical Center	33
4	Essentia Health	26
5	University Of Mary	25
6	Bobcat Company	23
7	Trinity Health of North Dakota	22
8	Altru Health System	21
9	Microsoft Corporation	21
10	Trinity Health	20

Source: Georgetown University Center on Education and the Workforce analysis of Burning Glass job ads data, 2013 Q2.

### DISTRIBUTION OF ONLINE COLLEGE JOB ADS BY OCCUPATIONAL CLUSTER

Occupational cluster	BA+ job ads	Share of BA+ job ads (%)	All job ads	Share of all job ads (%)
Managerial and professional office	1,067	26	1,593	13
STEM	811	20	1,156	10
Healthcare professional and technical	645	16	1,381	12
Sales and office support	634	15	2,744	23
Community services and arts	366	9	575	5
Blue-collar	225	5	3,029	25
Education	218	5	251	2
Food and personal service	123	3	1,011	8
Social science	29	1	31	<1
Healthcare support	3	<1	230	2
Grand total	4,121	100	12,001	100













Fastest growing occupational cluster for college graduates: education

(30% increase in employment between 2010 Q1 and 2013 Q2)



of online jobs ads are in the consulting and business services sector



Fastest growing industry sector for college graduates: leisure and hospitality services (52% increase in employment between 2010 Q1 and 2013 Q2)

### TOP OCCUPATIONAL GROUPS

Rank	Occupational Group
1	Software developers, applications
2	Computer occupations, all other
3	Sales representatives, wholesale and manufacturing, except technical and scientific products
4	Registered nurses
5	Accountants and auditors
6	Computer systems analysts
7	Medical and health services managers
8	Managers, all other
9	Mechanical engineers
10	Sales managers

Source: Georgetown University Center on Education and the Workforce analysis of Burning Glass job ads data, 2013 Q2.

### **EMPLOYERS WITH LARGEST ONLINE RECRUITING PRESENCE**

Rank	Employer	Job Ads
1	Cleveland Clinic	1,904
2	General Electric Company	358
3	JPMorgan Chase & Company	318
4	Alliance Data Systems Inc.	286
5	University Hospital Cleveland	236
6	Kettering Health Network	217
7	Verizon Communications Inc.	188
8	The PNC Financial Services Group Inc.	186
9	The Ohio State University	164
10	HCR Manor Care	160

Source: Georgetown University Center on Education and the Workforce analysis of Burning Glass job ads data, 2013 Q2.

### DISTRIBUTION OF ONLINE COLLEGE JOB ADS BY OCCUPATIONAL CLUSTER

Occupational cluster	BA+ job ads	Share of BA+ job ads (%)	All job ads	Share of all job ads (%)
Managerial and professional office	17,393	31	23,792	20
STEM	15,931	29	20,524	17
Sales and office support	7,637	14	26,134	22
Healthcare professional and technical	6,235	11	11,448	10
Education	2,752	5	3,336	3
Community services and arts	2,747	5	4,563	4
Blue-collar	1,268	2	15,977	14
Food and personal service	1,068	2	9,657	8
Social sciences	195	<1	197	<1
Healthcare support	69	<1	2,692	2
Grand total	55,295	100	118,320	100

### **OKLAHOMA**













of online job ads are for managerial and professional office occupations of online jobs ads are in the healthcare services sector





Fastest growing occupational cluster for college graduates: food and personal service

(42% increase in employment between 2010 Q1 and 2013 Q2)

Fastest growing industry sector for college graduates: : consulting and business services (71% increase in employment between 2010 Q1 and 2013 Q2)

### TOP OCCUPATIONAL GROUPS

Rank	Occupational Group
1	Sales representatives, wholesale and manufacturing, except technical and scientific products
2	Software developers, applications
3	Accountants and auditors
4	Registered nurses
5	Medical and health services managers
6	Computer occupations, all other
7	Mechanical engineers
8	Sales managers
9	Managers, all other
10	Financial managers

Source: Georgetown University Center on Education and the Workforce analysis of Burning Glass job ads data, 2013 Q2.

### **EMPLOYERS WITH LARGEST ONLINE RECRUITING PRESENCE**

Rank	Employer	Job Ads
1	University of Oklahoma	174
2	Oklahoma State University	172
3	Saint Francis Hospital	164
4	State of Oklahoma	158
5	St. John Health System	109
6	Mercy	94
7	Integris Health	92
8	Oklahoma City Community College	85
9	Uco	84
10	Bank of Texas	79

Source: Georgetown University Center on Education and the Workforce analysis of Burning Glass job ads data, 2013 Q2.

### DISTRIBUTION OF ONLINE COLLEGE JOB ADS BY OCCUPATIONAL CLUSTER

Occupational cluster	BA+ job ads	Share of BA+ job ads (%)	All job ads	Share of all job ads (%)
Managerial and professional office	3,921	28	5,925	16
STEM	2,899	21	4,202	11
Healthcare professional and technical	2,284	17	4,769	13
Sales and office support	2,168	16	8,945	24
Education	950	7	1,159	3
Community services and arts	753	5	1,460	4
Blue collar	399	3	6,435	17
Food and personal service	315	2	3,037	8
Social sciences	58	<1	58	<1
Healthcare support	26	<1	992	3
Grand total	13,773	100	36,982	100













21%

of online job ads are for STEM occupations – one of the highest concentrations of job ads for STEM occupations in the country

of online jobs ads are in the healthcare services sector



Fastest growing occupational cluster for college graduates:

(52% increase in employment between 2010 Q1 and 2013 Q2)



Fastest growing industry sector for college graduates: : manufacturing

(85% increase in employment between 2010 Q1 and 2013 Q2)

### TOP OCCUPATIONAL GROUPS

Rank	Occupational Group
1	Software developers, applications
2	Computer occupations, all other
3	Registered nurses
4	Sales representatives, wholesale and manufacturing, except technical and scientific products
5	Medical and health services managers
6	Accountants and auditors
7	Managers, all other
8	Computer systems analysts
9	Sales managers
10	Human resources specialists

Source: Georgetown University Center on Education and the Workforce analysis of Burning Glass job ads data, 2013 Q2.

### **EMPLOYERS WITH LARGEST ONLINE RECRUITING PRESENCE**

Rank	Employer	Job Ads
1	Nike Inc.	739
2	Intel Corporation	635
3	Providence Health & Services	406
4	Kaiser Permanente	305
5	Northwest Software	293
6	Providence Health & Services Burbank	183
7	Oregon State Hospital	158
8	Automatic Data Processing Inc.	129
9	Jobdiagnosis	122
10	Lincoln County	121
	·	

Source: Georgetown University Center on Education and the Workforce analysis of Burning Glass job ads data, 2013 Q2.

### DISTRIBUTION OF ONLINE COLLEGE JOB ADS BY OCCUPATIONAL CLUSTER

Occupational cluster	BA+ job ads	Share of BA+ job ads (%)	All job ads	Share of all job ads (%)
STEM	8,126	31	10,391	19
Managerial and professional office	7,531	29	10,182	18
Healthcare professional and technical	3,273	13	5,716	10
Sales and office support	3,167	12	12,292	22
Community services and arts	1,564	6	2,426	4
Education	985	4	1,248	2
Blue-collar	598	2	7,276	13
Food and personal service	583	2	5,054	9
Healthcare support	94	<1	1,371	2
Social sciences	75	<1	75	<1
Grand total	25,996	100	56,031	100













of online jobs ads are in the of online job ads are for managerial and professional consulting and business



Fastest growing occupational cluster for college graduates: community services and arts

(49% increase in employment between 2010 Q1 and 2013 Q2)



services sector



Fastest growing industry sector for college graduates:: transportation and utilities

(48% increase in employment between 2010 Q1 and 2013 Q2)

### TOP OCCUPATIONAL GROUPS

Rank	Occupational Group
1	Software developers, applications
2	Sales representatives, wholesale and manufacturing, except technical and scientific products
3	Computer occupations, all other
4	Registered nurses
5	Accountants and Auditors
6	Managers, all other
7	Computer systems analysts
8	Medical and health services managers
9	Sales managers
10	Financial managers

Source: Georgetown University Center on Education and the Workforce analysis of Burning Glass job ads data, 2013 Q2.

### EMPLOYERS WITH LARGEST ONLINE RECRUITING PRESENCE

Rank	Employer	Job Ads
1	Johnson and Johnson	587
2	Accenture	429
3	The PNC Financial Services Group Inc.	383
4	Deloitte Development LLC	314
5	University of Pittsburgh Medical Center	309
6	The Bank of New York Mellon	297
7	Children's Hospital of Philadelphia	295
8	Drexel University	282
9	University of Pittsburgh	281
10	Automatic Data Processing Inc.	272

Source: Georgetown University Center on Education and the Workforce analysis of Burning Glass job ads data, 2013 Q2.

### DISTRIBUTION OF ONLINE COLLEGE JOB ADS BY OCCUPATIONAL CLUSTER

Occupational cluster	BA+ job ads	Share of BA+ job ads (%)	All job ads	Share of all job ads (%)
Managerial and professional office	20,755	33	26,780	21
STEM	16,131	26	20,545	16
Sales and office support	9,111	15	28,852	23
Healthcare professional and technical	7,648	12	13,180	11
Community services and arts	3,244	5	5,328	4
Education	2,680	4	3,152	3
Food and personal service	1,365	2	9,861	8
Blue-collar	1,326	2	14,219	11
Social sciences	256	<1	258	<1
Healthcare support	153	<1	3,091	2
Total	62,669	100	125,266	100











of online jobs ads are in the of online job ads are for





Fastest growing occupational cluster for college graduates: food and personal service (152% increase in employment between 2010 Q1 and 2013 Q2)

financial services sector



Fastest growing industry sector for college graduates: leisure and hospitality services (87% increase in employment between 2010 Q1 and 2013 Q2)

### TOP OCCUPATIONAL GROUPS

Rank	Occupational Group
1	Software developers, applications
2	Computer occupations, all other
3	Registered nurses
4	Marketing managers
5	Sales representatives, wholesale and manufacturing, except technical and scientific products
6	Managers, all other
7	Accountants and auditors
8	Financial analysts
9	Financial managers
10	Management analysts

Source: Georgetown University Center on Education and the Workforce analysis of Burning Glass job ads data, 2013 Q2.

### EMPLOYERS WITH LARGEST ONLINE RECRUITING PRESENCE

Rank	Employer	Job Ads
1	Citizens Financial Group	337
2	Hasbro Inc.	138
3	Lifespan	134
4	Care New England	109
5	Rhode Island Hospital	95
6	Dell	90
7	Fidelity Brokerage Services	60
8	CVS Caremark	60
9	Johnson and Wales University	45
10	Blue Cross And Blue Shield Association	43

Source: Georgetown University Center on Education and the Workforce analysis of Burning Glass job ads data, 2013 Q2.

### DISTRIBUTION OF ONLINE COLLEGE JOB ADS BY OCCUPATIONAL CLUSTER

Occupational cluster	BA+ job ads	Share of BA+ job ads (%)	All job ads	Share of all job ads (%)
Managerial and professional office	1,426	36	1,792	24
STEM	930	24	1,227	17
Healthcare professional and technical	566	14	832	11
Sales and office support	490	12	1,632	22
Community services and arts	222	6	296	4
Education	129	3	138	2
Food and personal service	115	3	647	9
Blue-collar	42	1	656	9
Social science	14	<1	14	<1
Healthcare support	4	<1	187	3
Total	3,938	100	7,421	100



### SOUTH CAROLINA \*\*

# 41% OF ONLINE JOB ADS SEEK COLLEGE GRADUATES







of online jobs ads are in the of online job ads are for managerial and professional consulting and business office occupations



Fastest growing occupational cluster for college graduates: managerial and professional office

(74% increase in employment between 2010 Q1 and 2013 Q2)



services sector



Fastest growing industry sector for college graduates: financial services

(74% increase in employment between 2010 Q1 and 2013 Q2)

### TOP OCCUPATIONAL GROUPS

Rank	Occupational Group
1	Software developers, applications
2	Computer occupations, all other
3	Sales representatives, wholesale and manufacturing, except technical and scientific products
4	Medical and health services managers
5	Registered nurses
6	Human resources specialists
7	Computer systems analysts
8	Mechanical engineers
9	Managers, all other
10	Accountants and auditors

Source: Georgetown University Center on Education and the Workforce analysis of Burning Glass job ads data, 2013 Q2.

### EMPLOYERS WITH LARGEST ONLINE RECRUITING PRESENCE

Employer	Job Ads
University of South Carolina	317
Medical University of South Carolina	265
Spartanburg Regional Healthcare System	87
Verizon Communications Inc.	79
ITT Educational Services Inc.	78
TM Floyd Company	72
The Boeing Company	70
Blue Cross And Blue Shield Association	69
URS Corporation	67
Coastal Carolina University	57
	University of South Carolina  Medical University of South Carolina  Spartanburg Regional Healthcare System  Verizon Communications Inc.  ITT Educational Services Inc.  TM Floyd Company  The Boeing Company  Blue Cross And Blue Shield Association  URS Corporation

Source: Georgetown University Center on Education and the Workforce analysis of Burning Glass job ads data, 2013 Q2.

### DISTRIBUTION OF ONLINE COLLEGE JOB ADS BY OCCUPATIONAL CLUSTER

Occupational cluster	BA+ job ads	Share of BA+ job ads (%)	All job ads	Share of all job ads (%)
Managerial and professional office	3,673	26	5,326	16
STEM	3,174	23	4,540	13
Healthcare professional and technical	2,160	16	4,724	14
Sales and office support	1,907	14	8,015	23
Education	1,447	10	1,679	5
Community services and arts	703	5	1,259	4
Blue-collar	353	3	4,905	14
Food and personal service	351	3	2,723	8
Healthcare support	59	<1	945	3
Social science	47	<1	47	<1
Total	13,874	100	34,163	100

### **SOUTH DAKOTA**











of online job ads are for managerial and professional office occupations



of online jobs ads are in government services



Fastest growing occupational cluster for college graduates: community services, recreation and arts

(45% increase in employment between 2010 Q1 and 2013 Q2)



Fastest growing industry sector for college graduates:

natural resources and healthcare services

(18% and 17% increase in employment between 2010 Q1 and 2013 Q2, respectively)

### TOP OCCUPATIONAL GROUPS

Rank	Occupational Group
1	Registered nurses
2	Sales representatives, wholesale and manufacturing, except technical and scientific products
3	Software developers, applications
4	Computer occupations, all other
5	Medical and health services managers
6	Financial managers
7	Accountants and auditors
8	Postsecondary teachers, all other
9	Elementary school teachers, except special education
10	General and operations managers

Source: Georgetown University Center on Education and the Workforce analysis of Burning Glass job ads data, 2013 Q2.

### **EMPLOYERS WITH LARGEST ONLINE RECRUITING PRESENCE**

Rank	Employer	Job Ads
1	University of South Dakota	135
2	Avera Health	94
3	Daktronics Inc.	67
4	Citigroup	38
5	Sanford Health	36
6	Worthington Regional Hospital	35
7	Metabank	27
8	Wells Fargo	27
9	Department of Veterans Affairs	26
10	Aegis Therapies	25

Source: Georgetown University Center on Education and the Workforce analysis of Burning Glass job ads data, 2013 Q2.

### DISTRIBUTION OF ONLINE COLLEGE JOB ADS BY OCCUPATIONAL CLUSTER

Occupational cluster	BA+ job ads	Share of BA+ job ads (%)	All job ads	Share of all job ads (%)
Managerial and professional office	1,028	23	1,524	11
Education	787	18	904	7
Healthcare professional and technical	722	16	1,560	11
Sales and office support	669	15	3,215	23
STEM	665	15	938	7
Community services, recreation and arts	309	7	617	4
Food and personal service	149	3	1,853	13
Blue-collar	115	3	2,863	21
Social science	31	1	31	<1
Healthcare support	8	<1	402	3
Total	4,483	100	13,907	100



### TFNNFSSFF



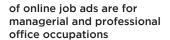














Fastest growing occupational cluster for college graduates: blue-collar

(68% increase in employment between 2010 Q1 and 2013 Q2)



Fastest growing industry sector for college graduates: manufacturing

(107% increase in employment between 2010 Q1 and 2013 Q2)

### TOP OCCUPATIONAL GROUPS

Rank	Occupational Group
1	Registered nurses
2	Software developers, applications
3	Sales representatives, wholesale and manufacturing, except technical and scientific products
4	Accountants and auditors
5	Computer occupations, all other
6	Medical and health services managers
7	Financial managers
8	Sales managers
9	Managers, all other
10	Computer systems analysts

Source: Georgetown University Center on Education and the Workforce analysis of Burning Glass job ads data, 2013 Q2.

### **EMPLOYERS WITH LARGEST ONLINE RECRUITING PRESENCE**

Rank	Employer	Job Ads
1	Vanderbilt University	425
2	Hospital Corporation of America	329
3	University of Tennessee	252
4	Methodist Healthcare	169
5	Asurion	138
6	St. Jude Children's Research Hospital	111
7	East Tennessee State University	110
8	Verizon Communications Inc.	106
9	UnitedHealth Group	105
10	Youth Villages	99

Source: Georgetown University Center on Education and the Workforce analysis of Burning Glass job ads data, 2013 Q2.

### DISTRIBUTION OF ONLINE COLLEGE JOB ADS BY OCCUPATIONAL CLUSTER

Occupational cluster	BA+ job ads	Share of BA+ job ads (%)	All job ads	Share of all job ads (%)
Managerial and professional office	7,605	32	10,672	19
STEM	5,121	22	6,874	12
Healthcare professional and technical	3,901	16	7,209	13
Sales and office support	3,488	15	13,529	24
Community services and arts	1,231	5	1,989	4
Education	1,192	5	1,369	2
Blue-collar	569	2	8,353	15
Food and personal service	471	2	4,209	8
Social science	58	<1	61	<1
Healthcare support	55	<1	1,327	2
Total	23,691	100	55,592	100













Fastest growing occupational cluster for college graduates: community services and arts (24% increase in employment between 2010 Q1 and 2013 Q2) 25%

of online jobs ads are in the consulting and business services sector



Fastest growing industry sector for college graduates: information services

(57% increase in employment between 2010 Q1 and 2013 Q2)

### TOP OCCUPATIONAL GROUPS

Rank	Occupational Group
1	Software developers, applications
2	Computer occupations, all other
3	Registered nurses
4	Accountants and auditors
5	Sales representatives, wholesale and manufacturing, except technical and scientific products
6	Computer systems analysts
7	Medical and health services managers
8	Managers, all other
9	Sales managers
10	Financial managers

Source: Georgetown University Center on Education and the Workforce analysis of Burning Glass job ads data, 2013 Q2.

### **EMPLOYERS WITH LARGEST ONLINE RECRUITING PRESENCE**

Rank	Employer	Job Ads
1	Dell	1,025
2	Accenture	742
3	Hospital Corporation of America	730
4	The Methodist Hospital System	701
5	Hewlett-Packard	653
6	Sabre Holdings Corporation	541
7	Texas A&M University	518
8	Parkland Health	481
9	Texas Health Resources	467
10	Deloitte Development LLC	432

Source: Georgetown University Center on Education and the Workforce analysis of Burning Glass job ads data, 2013 Q2.

### DISTRIBUTION OF ONLINE COLLEGE JOB ADS BY OCCUPATIONAL CLUSTER

Occupational cluster	BA+ job ads	Share of BA+ job ads (%)	All job ads	Share of all job ads (%)
Managerial and professional office	47,263	33	64,608	22
STEM	43,072	30	55,765	19
Sales and office support	18,088	13	65,443	22
Healthcare professional and technical	15,247	11	32,069	11
Education	8,371	6	10,345	3
Community services and arts	5,581	4	9,564	3
Blue-collar	2,908	2	35,388	12
Food and personal service	2,046	1	19,263	6
Social science	437	<1	461	<1
Healthcare support	221	<1	5,879	2
Total	143,234	100	298,785	100













Fastest growing occupational cluster for college graduates:

(56% increase in employment between 2010 Q1 and 2013 Q2)



of online job ads are in the education services and the healthcare services sectors



Fastest growing industry sector for college graduates: healthcare services

(6% increase in employment between 2010 Q1 and 2013 Q2)

### TOP OCCUPATIONAL GROUPS

Rank	Occupational Group
1	Software developers, applications
2	Computer occupations, all other
3	Sales representatives, wholesale and manufacturing, except technical and scientific products
4	Computer systems analysts
5	Medical and health services managers
6	Sales managers
7	Marketing managers
8	Registered nurses
9	Managers, all other
10	Human resources specialists

Source: Georgetown University Center on Education and the Workforce analysis of Burning Glass job ads data, 2013 Q2.

### **EMPLOYERS WITH LARGEST ONLINE RECRUITING PRESENCE**

Rank	Employer	Job Ads
1	Intermountain Healthcare	458
2	Utah Valley University	174
3	Brigham Young University	142
4	Weber State University	141
5	Utah State University	128
6	Western Governors University	116
7	Salt Lake Community College	114
8	Automatic Data Processing Inc.	83
9	Zions Bancorporation	69
10	University of Utah	68

Source: Georgetown University Center on Education and the Workforce analysis of Burning Glass job ads data, 2013 Q2.

### DISTRIBUTION OF ONLINE COLLEGE JOB ADS BY OCCUPATIONAL CLUSTER

Occupational cluster	BA+ job ads	Share of BA+ job ads (%)	All job ads	Share of all job ads (%)
Managerial and professional office	3,242	27	4,504	16
STEM	3,195	27	4,381	15
Sales and office support	1,784	15	7,170	25
Healthcare professional and technical	1,193	10	2,620	9
Education	1,033	9	1,354	5
Community services and arts	676	6	1,142	4
Blue-collar	273	2	3,783	13
Food and personal service	262	2	2,692	9
Healthcare support	139	1	1,111	4
Social science	52	<1	52	<1
Total	11,849	100	28,809	100

### **VERMONT**











40%

online job ads are for education occupations - the largest concentration of job ads for education occupations in the country of online job ads are in education services - the largest concentration of job ads from education services sector in the country





Fastest growing occupational cluster for college graduates: blue-collar

(25% increase in employment between 2010 Q1 and 2013 Q2)

Fastest growing industry sector for college graduates: information services

(73% increase in employment between 2010 Q1 and 2013 Q2)

#### TOP OCCUPATIONAL GROUPS

Rank	Occupational Group
1	Middle school teachers, except special and career/technical education
2	Elementary school teachers, except special education
3	Special education teachers, preschool
4	Computer occupations, all other
5	Medical and health services managers
6	Secondary school teachers, except special and career/technical education
7	Software developers, applications
8	Registered nurses
9	First-line supervisors of retail sales workers
10	Education administrators, elementary and secondary school

Source: Georgetown University Center on Education and the Workforce analysis of Burning Glass job ads data, 2013 Q2.

### **EMPLOYERS WITH LARGEST ONLINE RECRUITING PRESENCE**

Rank	Employer	Job Ads
1	University of Vermont	60
2	Mylan Laboratories Inc.	48
3	CGI Group	47
4	Norwich University	34
5	UTC Aerospace Systems	34
6	Northwestern Medical Center	28
7	National Life Group	23
8	Department of Veterans Affairs	17
9	Rutland Regional Health Services	16
10	Southwestern Vermont Health Care	16

Source: Georgetown University Center on Education and the Workforce analysis of Burning Glass job ads data, 2013 Q2.

### DISTRIBUTION OF ONLINE COLLEGE JOB ADS BY OCCUPATIONAL CLUSTER

Occupational cluster	BA+ job ads	Share of BA+ job ads (%)	All job ads	Share of all job ads (%)
Education	846	25	1,015	16
Managerial and professional office	753	23	937	14
Healthcare professional and technical	546	16	862	13
STEM	470	14	584	9
Sales and office support	304	9	1,313	20
Community services and arts	232	7	382	6
Food and personal service	107	3	476	7
Blue-collar	49	1	768	12
Social science	20	1	22	<1
Healthcare support	4	<1	181	3
Total	3,331	100	6,540	100















of online job ads are for STEM occupations - one of the highest concentration of job ads for STEM occupations in the country

of online job ads are in the consulting and business services sector





Fastest growing occupational cluster for college graduates: healthcare professional and technical

(33% increase in employment between 2010 Q1 and 2013 Q2)

Fastest growing industry sector for college graduates: financial services

(47% increase in employment between 2010 Q1 and 2013 Q2)

### TOP OCCUPATIONAL GROUPS

Occupational Group
Software developers, applications
Computer occupations, all other
Computer systems analysts
Managers, all other
Registered nurses
Network and computer systems administrators
Accountants and auditors
Sales representatives, wholesale and manufacturing, except technical and scientific products
Medical and health services managers
Information security analysts

Source: Georgetown University Center on Education and the Workforce analysis of Burning Glass job ads data, 2013 Q2.

### **EMPLOYERS WITH LARGEST ONLINE RECRUITING PRESENCE**

Rank	Employer	Job Ads
1	General Dynamics	1,197
2	Science Applications International Corporation	915
3	Accenture	603
4	CACI	583
5	Northrop Grumman	537
6	University of Virginia	521
7	Booz Allen Hamilton Inc.	502
8	Capital One	487
9	ManTech International Corp.	445
10	Sentara Healthcare	374

Source: Georgetown University Center on Education and the Workforce analysis of Burning Glass job ads data, 2013 Q2.

### DISTRIBUTION OF ONLINE COLLEGE JOB ADS BY OCCUPATIONAL CLUSTER

Occupational cluster	BA+ job ads	Share of BA+ job ads (%)	All job ads	Share of all job ads (%)
STEM	21,909	36	27,073	25
Managerial and professional office	18,946	31	24,020	22
Sales and office support	6146	10	20,562	19
Healthcare professional and technical	5433	9	9,983	9
Education	2943	5	3,485	3
Community services and arts	2901	5	4,381	4
Food and personal service	1540	3	7,920	7
Blue-collar	857	1	8,532	8
Social science	243	<1	248	<1
Healthcare support	133	<1	1,902	2
Total	61,051	100	108,106	100



# **WASHINGTON**











of online job ads are for managerial and professional office occupations



Fastest growing occupational cluster for college graduates: healthcare professional and technical

(40% increase in employment between 2010 Q1 and 2013 Q2)



online job ads are in the consulting and business services and the healthcare services sectors



Fastest growing industry sector for college graduates: transportation and utilities (73% increase in employment between 2010 Q1 and 2013 Q2)

### TOP OCCUPATIONAL GROUPS

Rank	Occupational Group
1	Software developers, applications
2	Registered nurses
3	Computer occupations, all other
4	Managers, all other
5	Sales representatives, wholesale and manufacturing, except technical and scientific products
6	Marketing managers
7	Medical and health services managers
8	Accountants and auditors
9	Sales managers
10	Human resources specialists

Source: Georgetown University Center on Education and the Workforce analysis of Burning Glass job ads data, 2013 Q2.

### **EMPLOYERS WITH LARGEST ONLINE RECRUITING PRESENCE**

Rank	Employer	Job Ads
1	Amazon	4,200
2	Microsoft Corporation	3,344
3	Providence Health and Services	1,177
4	University of Washington	690
5	Catholic Health Initiatives	517
6	The Boeing Company	447
7	Swedish Health Service	337
8	Providence Health and Services Burbank	336
9	Expedia Inc	315
10	Virginia Mason Medical Center	291

Source: Georgetown University Center on Education and the Workforce analysis of Burning Glass job ads data, 2013 Q2.

### DISTRIBUTION OF ONLINE COLLEGE JOB ADS BY OCCUPATIONAL CLUSTER

Occupational cluster	BA+ job ads	Share of BA+ job ads (%)	All job ads	Share of all job ads (%)
Managerial and professional office	20,028	31	27,064	19
STEM	19,933	30	24,523	18
Healthcare professional and technical	8,865	14	15,479	11
Sales and office support	8,242	13	30,610	22
Community services and arts	3,164	5	5,009	4
Education	2,071	3	2,891	2
Blue-collar	1,360	2	18,224	13
Food and personal service	1,316	2	11,035	8
Social science	242	<1	248	<1
Healthcare support	182	<1	3,917	3
Total	65,403	100	139,000	100

















Fastest growing occupational cluster for college graduates:

(37% increase in employment between 2010 Q1 and 2013 Q2) of online job ads are in the education services and the healthcare services sectors



Fastest growing industry sector for college graduates: healthcare services

(54% increase in employment between 2010 Q1 and 2013 Q2)

### TOP OCCUPATIONAL GROUPS

Rank	Occupational Group
1	Registered nurses
2	Sales representatives, wholesale and manufacturing, except technical and scientific products
3	Medical and health services managers
4	Software developers, applications
5	First-line supervisors of retail sales worker
6	Computer occupations, all other
7	Financial managers
8	Chemists
9	Managers, all other
10	Civil engineers

Source: Georgetown University Center on Education and the Workforce analysis of Burning Glass job ads data, 2013 Q2.

### **EMPLOYERS WITH LARGEST ONLINE RECRUITING PRESENCE**

Rank	Employer	Job Ads
1	Mylan Laboratories Inc.	163
2	Marshall University	71
3	Dey Inc.	69
4	Department of Veterans Affairs	68
5	West Virginia Office of Technology	56
6	West Virginia University Healthcare	47
7	General Dynamics	41
8	HCR Manor Care	30
9	West Virginia University	29
10	West Virginia University Hospitals	25

Source: Georgetown University Center on Education and the Workforce analysis of Burning Glass job ads data, 2013 Q2.

### DISTRIBUTION OF ONLINE COLLEGE JOB ADS BY OCCUPATIONAL CLUSTER

Occupational cluster	BA+ job ads	Share of BA+ job ads (%)	All job ads	Share of all job ads (%)
Managerial and professional office	1,087	23	1,668	13
Healthcare professional and technical	925	20	1,813	14
STEM	855	18	1,227	10
Education	661	14	816	6
Sales and office support	497	11	2,823	22
Community services and arts	350	8	694	5
Blue-collar	134	3	2,023	16
Food and personal service	84	2	1,251	10
Social science	25	1	25	<1
Healthcare support	12	<1	369	3
Total	4,630	100	12,709	100



### WISCONSIN











of online job ads are for managerial and professional office occupations



of online job ads are in the healthcare services sector



Fastest growing occupational cluster for college graduates: healthcare professional and technical

(100% increase in employment between 2010 Q1 and 2013 Q2)



Fastest growing industry sector for college graduates: manufacturing

(68% increase in employment between 2010 Q1 and 2013 Q2)

### TOP OCCUPATIONAL GROUPS

Rank	Occupational Group
1	Software developers, applications
2	Computer occupations, all other
3	Accountants and auditors
4	Registered nurses
5	Sales representatives, wholesale and manufacturing, except technical and scientific products
6	Medical and health services managers
7	Mechanical engineers
8	Managers, all other
9	Computer systems analysts
10	Sales managers

Source: Georgetown University Center on Education and the Workforce analysis of Burning Glass job ads data, 2013 Q2.

### **EMPLOYERS WITH LARGEST ONLINE RECRUITING PRESENCE**

Rank	Employer	Job Ads
1	University of Wisconsin	207
2	General Electric Company	205
3	Johnson Controls Inc.	204
4	Froedtert & the Medical College	188
5	Associated Banc Corporation	168
6	Kohler	143
7	West Bend Clinic	127
8	Harley-Davidson	107
9	Wheaton Franciscan Healthcare	97
10	Ministry Health Care	97

Source: Georgetown University Center on Education and the Workforce analysis of Burning Glass job ads data, 2013 Q2.

### DISTRIBUTION OF ONLINE COLLEGE JOB ADS BY OCCUPATIONAL CLUSTER

Occupational cluster	BA+ job ads	Share of BA+ job ads (%)	All job ads	Share of all job ads (%)
Managerial and professional office	8,051	33	10,810	19
STEM	6,281	26	8,473	15
Sales and office support	3,257	13	12,690	23
Healthcare professional and technical	3,132	13	6,476	12
Community services and arts	1,355	6	2,274	4
Education	1,231	5	1,437	3
Blue-collar	623	3	8,458	15
Food and personal service	410	2	4,221	7
Social science	110	<1	115	<1
Healthcare support	61	<1	1,338	2
Total	24,511	100%	56,292	100

### WYOMING













of online job ads are for managerial and professional office occupations of online job ads are in the healthcare services sector





Fastest growing occupational cluster for college graduates: STEM

(85% increase in employment between 2010 Q1 and 2013 Q2)

Fastest growing industry sector for college graduates: natural resources

(44% increase in employment between 2010 Q1 and 2013 Q2)

### TOP OCCUPATIONAL GROUPS

Rank	Occupational Group
1	Registered nurses
2	Sales representatives, wholesale and manufacturing, except technical and scientific products
3	Medical and health services managers
4	Financial managers
5	Managers, all other
6	Human resource specialists
7	Nurse practitioners
8	Civil engineers
9	Software developesr, applications
10	Mechanical engineer

Source: Georgetown University Center on Education and the Workforce analysis of Burning Glass job ads data, 2013 Q2.

### **EMPLOYERS WITH LARGEST ONLINE RECRUITING PRESENCE**

Iniversity of Wyoming	43
aramie County Community College	31
epartment of Veterans Affairs	31
tate of Wyoming	31
heyenne Regional Medical Center	24
ish Network	19
anner Health System	19
Vyoming Medical Center	18
Sasper College	17
ank of the West	16
)	eramie County Community College epartment of Veterans Affairs tate of Wyoming heyenne Regional Medical Center ish Network anner Health System /yoming Medical Center asper College

Source: Georgetown University Center on Education and the Workforce analysis of Burning Glass job ads data, 2013 Q2.

### DISTRIBUTION OF ONLINE COLLEGE JOB ADS BY OCCUPATIONAL CLUSTER

Occupational cluster	BA+ job ads	Share of BA+ job ads (%)	All job ads	Share of all job ads (%)
Managerial and professional office	482	25	776	12
Healthcare professional and technical	415	22	914	14
STEM	375	20	514	8
Sales and office support	197	10	1,274	20
Education	155	8	177	3
Community services and arts	137	7	302	5
Blue-collar	85	4	1,684	27
Food and personal service	42	2	576	9
Social science	6	<1	6	<1
Healthcare support	0	<1	98	2
Total	1,894	100	6,321	100



Online College Labor Market: Ranking the States comprises a full report and an executive summary.

All can be accessed at cew.georgetown.edu/oclmstates

### GEORGETOWN UNIVERSITY



Center on Education and the Workforce

McCourt School of Public Policy

3300 Whitehaven Street NW, Suite 3200 Washington, DC 20007 cew.georgetown.edu